REPORT TO THE SECRETARY OF DEFENSE

Transforming Department of Defense's Core Business Processes for Revolutionary Change



Defense Business Board

maintaining the data needed, and c including suggestions for reducing	lection of information is estimated to ompleting and reviewing the collect this burden, to Washington Headqu uld be aware that notwithstanding and DMB control number.	ion of information. Send commen arters Services, Directorate for Int	ts regarding this burden estimate formation Operations and Reports	or any other aspect of the control o	his collection of information, Highway, Suite 1204, Arlington
1. REPORT DATE 2015		2. REPORT TYPE		3. DATES COVE 00-00-2015	ERED 5 to 00-00-2015
4. TITLE AND SUBTITLE				5a. CONTRACT	NUMBER
Transforming Dep Revolutionary Cha	artment of Defense'	s Core Business Pr	cocesses for	5b. GRANT NUM	MBER
Kevolutionary Cha	inge			5c. PROGRAM I	ELEMENT NUMBER
6. AUTHOR(S)				5d. PROJECT NU	JMBER
				5e. TASK NUMI	BER
				5f. WORK UNIT	NUMBER
	ZATION NAME(S) AND AI Soard,,1155 Defense	` '	gton,,DC,20301	8. PERFORMING REPORT NUMB	G ORGANIZATION ER
9. SPONSORING/MONITO	RING AGENCY NAME(S) A	AND ADDRESS(ES)		10. SPONSOR/M	IONITOR'S ACRONYM(S)
				11. SPONSOR/M NUMBER(S)	IONITOR'S REPORT
12. DISTRIBUTION/AVAIL Approved for publ	LABILITY STATEMENT ic release; distribut	ion unlimited			
13. SUPPLEMENTARY NO	OTES				
14. ABSTRACT					
15. SUBJECT TERMS					
16. SECURITY CLASSIFIC	ATION OF:		17. LIMITATION OF ABSTRACT	18. NUMBER OF PAGES	19a. NAME OF
a. REPORT unclassified	b. ABSTRACT unclassified	c. THIS PAGE unclassified	Same as Report (SAR)	149	RESPONSIBLE PERSON

Report Documentation Page

Form Approved OMB No. 0704-0188

Transforming the Department of Defense's Core Business Processes for Revolutionary Change

PREFACE

This report is a product of the Defense Business Board (DBB). Recommendations by the DBB are offered as advice to the Department of Defense (DoD) and do not represent DoD policy.

The DBB was established by the Secretary of Defense in 2002 to provide the Secretary and the Deputy Secretary of Defense with independent advice and recommendations on how "best business practices" from the private sector's corporate management perspective might be applied to the overall management of DoD. The DBB's members are corporate leaders and managers with demonstrated executive-level management and governance expertise. They possess a proven record of sound judgment in leading or governing large, complex corporations and are experienced in creating reliable solutions to complex management issues guided by best business practices.

Secretary of Defense Donald Rumsfeld, in accordance with the provisions of the Federal Advisory Committee Act (FACA) of 1972 (5 U.S.C., Appendix, as amended) and 41 C.F.R. § 102-3.50(d), established the DBB. The DBB members are unpaid special government employees appointed by the Secretary of Defense.



DEFENSE BUSINESS BOARD 1155 DEFENSE PENTAGON WASHINGTON, DC 20301-1155

February 9, 2015

The Honorable Ashton B. Carter The Honorable Robert O. Work 1000 Defense Pentagon Washington, D.C. 20301

Dear Secretary Carter and Deputy Secretary Work,

The Defense Business Board (DBB) is pleased to submit its report of findings and relevant and actionable recommendations to help transform the Department of Defense's six core business processes.

On October 15, 2014, Deputy Secretary Work, asked the DBB to form a Task Group to review the Department of Defense's ("the Department") six core business processes: human resource management, healthcare management, financial management, acquisition and procurement, logistics and supply, and real property management; and supporting information technology (IT).

The objective of the study was to provide actionable recommendations on private sector best business practices that the Department could adopt and implement in order to modernize its business processes and supporting systems to create an agile enterprise shared services organization with improved efficiency and sustained system security. See Section A for a copy of the Terms of Reference outlining the scope and deliverables for the Task Group.

The study had two focal points. The first focal point was data collection and analysis. A critical element of the Task Group's approach was the receipt of data from the Office of the Deputy Chief Management Officer that was collected and analyzed across the six core business processes within the Department (Army, Air Force, Department of the Navy, and the Fourth Estate). The data for the Combatant Commands was embedded in all the six core business processes. The focus of the data collection and analysis was on the workforce

labor and costs (FY 2013 actuals) within each agency, across the business functions, as depicted in Section B, page 19 (slide 3) of the executive summary. This was the first time the Department used this methodology, aimed at targeting productivity gains in order to identify cost savings that could be used for Military Services' modernization and readiness efforts during a dire budget environment.

The second focal point was change management and strategic communications. The workforce is the fundamental enabler to successfully achieve productivity gains through business process re-design, innovation, and technology. The very top senior leader must have a clear vision that is aligned with a strategy and widely communicated. Every employee must understand the intent, purpose, and effects of organizational change in order to feel as though they are a part of the process and embrace new ways of doing business. Given the Department's uniqueness, external communications is equally as important as internal communications, especially in gaining Congressional support.

Ms. Roxanne Decyk and Mr. Kenny Klepper served as the Task Group Co-Chairs. The other Task Group members were Mr. Phillip Odeen and Mr. Emil Michael. Ms. Kelsey Keating served as the staff analyst and Colonel Leslie Caballero, U.S. Army, served as the military representative.

The Task Group's draft findings and recommendations were presented to the DBB for deliberation at their January 22, 2015 quarterly meeting where the DBB voted to approve the recommendations. See Section B for an executive summary of the study with findings and recommendations and Section C for a copy of the complete study which was approved by the DBB.

In addition to drawing on their own expertise, the Task Group interviewed over 85 individuals from government, think tanks, and private industry, including current and recent Department senior military and civilian leaders. See Appendix D for list of interviews. The Task Group also reviewed reports on the Department's business operations and best practices from industry, academia, think tanks, and Federal agencies.

The Department is operating in an uncertain world under a declining and unpredictable budget. There are many potential threats to the country's national security. To effectively respond to global crises, the Department must have a stable and appropriately-sized budget. By rapidly adopting and implementing the DBB's recommendations, a potential savings of \$75-150 billion in the next five years could be realized. Recommendations

for productivity gains were identified in four areas: 1) Contract Spend Optimization; 2) Labor Optimization; 3) IT Modernization; and 4) Business Process Re-engineering. The greatest contributions to the savings are contract optimization and labor optimization. Early mobilization is the single biggest lever – every billion saved in 2016 is worth five billion in fiscal years 2016 to 2020 due to the compounding effect.

Respectfully submitted,

Robert Stein, DBB Chair Roxanne Decyk, Task Group Co-Chair

Kenny Klepper, Task Group Co-Chair

TABLE OF CONTENTS

Terms of Reference	11
Executive Summary	15
Complete Study	45
Appendix A – Information Documents	86
» Business Process Re-design	87
» Reference Architecture	88
» Cost-conscious Culture	89
Appendix B – Case Studies	90
» Internal Revenue Service	91
» Logistics Support Agency	93
» Defense Integrated Military Human Resources System	95
» Expeditionary Combat Support System	98
» Expeditionary Combat Support System» IBM	
	101
» IBM	101
» IBM» PepsiCo	101 103 108
» IBM» PepsiCo» Hewlett Packard	101 103 108 110
 » IBM » PepsiCo » Hewlett Packard » Lockheed Martin 	101 103 108 110 112
 » IBM » PepsiCo » Hewlett Packard » Lockheed Martin Appendix C – Footnotes and References 	101 103 108 110 112 117
 » IBM » PepsiCo » Hewlett Packard » Lockheed Martin Appendix C – Footnotes and References Appendix D – List of Interviews 	101 103 108 110 112 117
 » IBM » PepsiCo » Hewlett Packard » Lockheed Martin Appendix C – Footnotes and References Appendix D – List of Interviews Task Group Biographies 	101 103 108 110 112 117 125 131

Terms of Reference

Section A



DEPUTY SECRETARY OF DEFENSE 1010 DEFENSE PENTAGON WASHINGTON, DC 20301-1010

OCT 1 5 2014

MEMORANDUM FOR CHAIRMAN, DEFENSE BUSINESS BOARD

SUBJECT: Terms of Reference – "Transforming Department of Defense Core Business Processes for Revolutionary Change"

The Department of Defense (DoD) spends about \$100B annually on core business processes (i.e., human resource management, healthcare management, financial management, acquisition and procurement, logistics and supply, and real property management) that support our mission. Private sector businesses, particularly large global corporations with business process challenges analogous to those of DoD, have experienced significant cost savings through the implementation of process redesigns and agile reference architectures. While DoD has improved its core processes and the supporting information technology (IT) hardware and software over the last decade, the Department still lags behind the commercial sector. The application of commercial sector lessons learned, combined with modern, commercially-derived IT approaches, may enable the Department to save money and resources while improving mission performance.

My goal is to modernize our business processes and supporting systems and create an agile enterprise shared services organization in order to reduce costs, maximize return on investment, and improve performance while ensuring we maintain system security. To ensure our efforts leverage best practices, I am establishing a Task Group under the Defense Business Board (DBB) to review and recommend changes to the Department's current plans for enterprise modernization. The task group's recommendations should be specific and actionable in order to enable the creation of an agile enterprise shared services organization. The Task Group should:

- Identify how private sector enterprises create a cost conscious culture and propose how DoD might do the same. Your analysis should include how private sector enterprises consolidate IT "utilities" to create efficient and agile organizational performance. Consider the use of third parties to evaluate and recommend ways to best reconfigure all or part of DoD's supporting business processes and their associated IT. Consider ways a vender analysis work product might be used to derive needed financial and transaction data for application to DoD.
- Consider a conceptual roadmap that will support a staged modernization of an OSD Principal Staff Assistant organization. Recommend how best to enable the construction and operation of the new technology "stack" to support redesigned business processes.
- Recommend an approach for the Department to establish a means (such as a cash
 flow model) to identify and quantify the economic value of modernization on a
 productivity basis. Propose how enterprise modernization can best be structured to
 bring innovation and agility to the "end user" community to gain additional
 efficiencies.

OSD011861-14

- Make recommendations to the DoD Enterprise Roadmap to address shared approaches to IT services and all of the above.
- Consider utilizing the results and analyses of previous studies relevant to this analysis.

The DBB will provide its findings and recommendations to the Secretary of Defense or the Deputy Secretary of Defense, informed by the Task Group's work, no later than its January 2015 quarterly meeting. The Offices of the Deputy Chief Management Officer; Chief Information Officer; and Under Secretary of Defense for Acquisition, Technology and Logistics will serve as DoD liaisons for this project and provide technical assistance as needed. The Joint Chiefs of Staff will also support, as required.

In accordance with DoD policy, Ms. Roxanne Decyk and Messrs. Kenny Klepper, Philip Odeen, and Emil Michael are appointed as members of the Task Group, pursuant to 5 U.S.C. § 3109, to serve as special and government employee members for the life of this study. Ms. Decyk is also designated as the chair of the Task Group. These four individuals are also currently appointed as members of the DBB.

As a subcommittee of the DBB, and pursuant to the Federal Advisory Committee Act of 1972, the Government in the Sunshine Act of 1976, and other appropriate federal statutes and regulations, this Task Group shall not work independently of the Board's charter and shall report its recommendations to the full DBB for public deliberation and approval. The Task Group does not have the authority to make decisions on behalf of the Board, nor can it report directly to any federal representative. The members of the Task Group are subject to 18 U.S.C § 208, which governs conflicts of interest.

cc:

Chairman of the Joint Chiefs of Staff
Under Secretary of Defense for Acquisition, Technology
and Logistics
Deputy Chief Management Officer
Department of Defense Chief Information Officer

Executive Summary

Section B

Processes for Revolutionary Change Transforming DoD's Core Business **Executive Summary DEFENSE BUSINESS BOARD** January 22, 2015

The Bottom Line

- We are spending a lot more money than we thought
- We can see a clear path to saving over \$125 billion in the next five years
- retirements and reducing services from contractors The greatest contributors to the savings are early
- billion saved in 2016 is worth 5 billion FY16-FY20 due to Early mobilization is the single biggest lever . . . Every the compounding effect
- 'retention bonuses" in 2016 and 2017 to these key players within the organization is important. We propose granting Retaining institutional knowledge (keeping the "masters") as a powerful enabler
- addressed to achieve agility and innovation going forward Significant legacy technology obsolescence must be



Admin costs ~\$670 billion FY 16-20 6 Core Business Processes (CBP)

	INNOVATION AND AGILITY COMMAND CENTER	AND AGILT	TY COMMAN	ID CENTER	
Business functions	Army	Air Force	DoN	4th Estate	Totals (workforce / cost)
HR Management	\$4.98	\$2.18	\$3.18	\$1.38	84k workforce \$11.48
Health Care Management	\$1.68	\$0.58	\$0.78	\$1.38	30k workforce \$4.18
Financial Flow Management	\$1.18	\$1.48	\$1.18	\$1.88	41k workforce \$5.48
Supply Chain & Logistics	\$14.88	\$10.18	\$16.98	\$10.28	457k workforce \$52.18
Acquisition & Procurement	\$12.28	\$8.58	\$12.98	\$4.28	207k workforce \$37.5B
Real Property Management	\$8.88	\$4.28	\$8.38	\$1.98	192k workforce \$22.68
Totals (workforce / cost)	337k \$43.4B	216k \$26.8B	345k \$43.28	116k \$20.68	1,013k baseline workforce \$1348 baseline cost

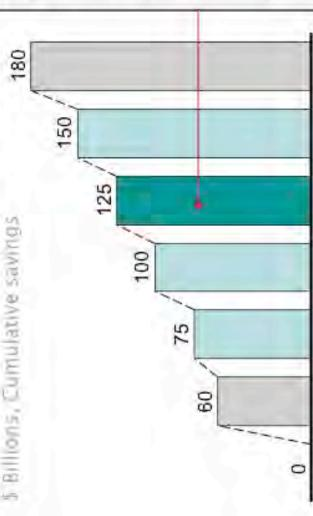
Note: Fully burdened rate for CIVPERS and MILPERS based on CIVPERS Fringe Benefits Rates & Service Composite Rates. Includes active military personnel only. Numbers may not add due to rounding



x 18 The workforce equivalent of 40 Pentagons are involved in the six processes Over 1 million people work x 8 1/2 in these six processes x 3 1/2 x 1 1/2 0000 Ö financial Flow Management Real Property Management Acquisition & Procurement Health Care Management Supply Chain & Logistics HR Management

4–8% annual productivity gain for DoD is a realistic goal

Cumulative savings over FY16-20



- The potential savings implies a productivity gain of 4-8% per year over FY16-20
- Private sector industries commonly show similar gains as part of 'business as usual'
- A portion (<10%) of the gains can be reinvested to modernize the department and fund warfighter needs

10% gain

gain

gain

5% gain

gain

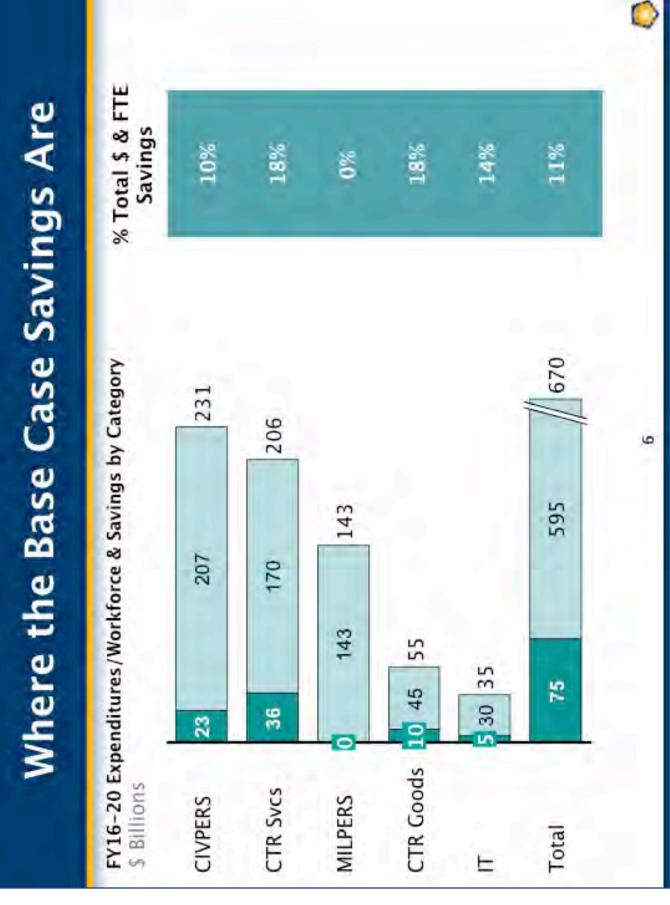
gain

gain


3%

Annual productivity gain from FY16-20





Savings Scenarios



Estimated Annu	Estimat	Estimated Annual Savings (\$B	al Savin	(SB) sb		Total	Total % savings
	2016	2017	2018	2019	2020		
Contracts.	9	3.0	16	18	21	7	27%
Retnement	m	P	4	113	19	23	20%
Attrition	2	6	yra.	(E)	2	23	10%
	2	2	. 2	2	2	ø	25%
Total	12	20	27	31	36	125	266
% savings from FY14	%6	15%	20%	23%	27%		
% productivity gain	,	9.5	8%5	3%	3%		

Savings by Leve	Lever - Aggressive	ggressin	SIVE	(8R)		Total	Total % savings
	2016		2018	2019	2020		
Contracts	13	13	16	21	26	83	光光
Refrement	5	25	40	40	7	29	26
Attnilon	CV.	61	5	9	7	23	4%
	CV.	2	2	2	cu	6	25%
Total	21	23	28	33	42	150	22%
% savings from FY14	16%	17%	21%	26%	31%		
% productivity gain	,	2%	33%	9%6	5%		

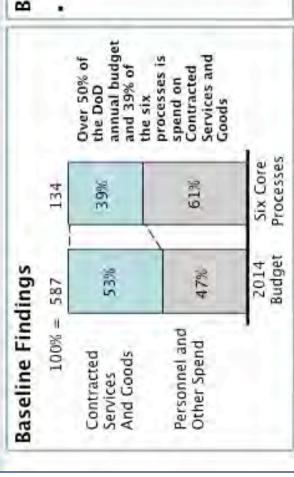
 Implies an initial 3% Year 1 savings and annual productivity gain ranging from 1%-5% over time
--

- Modest 5% savings in contracted spend
 - 100% backfilled personnel at lower GS levels
- Implies an initial 9% Year 1 savings and annual productivity gain ranging from 3%-5% over time
- 10% Year 1 savings in contracted spend
 - Modest early retirement adoption
- Limited backfill of retirements and attrition
- Implies an initial 16% Year 1 savings and annual productivity gain ranging from 2%-5% over time
- Aspirational 25% Year 1 savings in contracted spend
- Greater adoption of early retirement
 Limited backfill at lower GS levels




= 1 Air Force Wing (Ops Group (I carrier + air wing, 1 attack sub, 5 surface combatants) = I Army Brigade Combat = 1 Carner Strike Group F-35 Fighter Wings (~4,325 soldiers) 83 Air Force only) (~36 aircraft) Moderate savings scenario of \$125 billion over 5 years Team could fund the below activities for 5 full years "Warfighter Currency" OR Sources: CAPT Henry J. Hendrix, USN, "At What Cost a Carrier," CNAS, March 2013, Army Force Management Division, and Selected Acquisition Report 2013 10 Navy Carrier Strike Group Deployments 00 OR 50 Army Brigades

Potential \$46-89 billion in productivity gains From Contract Spend Optimization FY16-20



Best practices and recommendations

- 10-25% savings on contract spend from Contracts Optimization of targeted categories spend to capture value. Levers include:
 - More rigorous vendor negotiations
- Aggregating spend to gain economies of scale Reducing contract fragmentation Increase productivity from labor contracts
 - Rationalize demand (eliminate unneeded spend)
- Modified requirements (e.g., eliminate "gold plating")



represents 65% of the

contracts

\$5B

\$100M - \$250M \$50M - \$100M

> \$250M

\$4B

S4B

~1% of

Baseline contract spend breakdown*

Annual Value

contracted

spend

\$178

\$58

SSM - \$10M

< \$5M

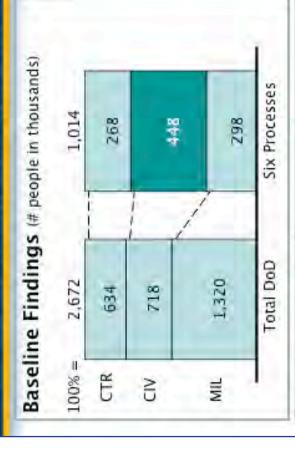
annual

\$68

S25M - \$50M S10M - \$25M * Source: DoD Office of the Deputy Chief Management Officer. Jan 16, 2015

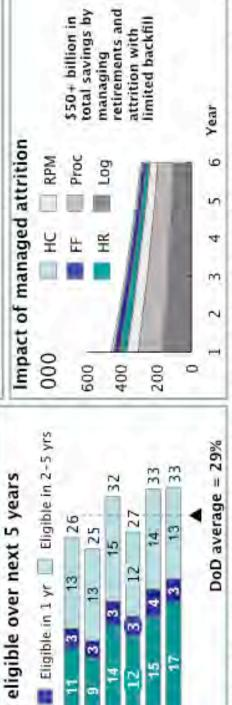


absorbed through retirement & attrition FY16–20 \$23-53 billion in productivity gains can be



Best practices and recommendations:

- Government Labor Footprint. Levers include: 8-13% annual savings from Optimizing the
 - Evaluate organizational structures and remove unnecessary or excessive layers and increase Optimize the labor pyramid for each process
- Review organizational structures to identify and reduce areas of complexity and redundancy
- Review and optimize civilian-contractor mix (e.g., could be increasing USG staffing and reducing
- As core processes redesigned, military personnel freed up for other purposes



33

4

Acquisitions Logistics

Finance Health

Property

32

26

13

* See DBB Report FY14-01, "Implementing Best Practices for Major Business Processes in the DOD," pp. 61-69 for 'Human Capital Management - Staffing, Layers, and Spans of Control"

% Retirement eligible over next 5 years

Eligible now

Rapid mobilization in FY15 required to achieve the FY16 moderate scenario

Contract Optimization: ~ \$58 Value in FY16

Feb-Mar '15 —

Prioritize hi

Stand up and train teams

Prioritize highvalue contracts

Identify shortlist of Optimize large co

Optimize large contracts in each major category - Bottom-up cost model - Modify requirements

optimization effort

contracts for

Establish cross-DoD

process and build the playbooks for the methodology

teams for each

and define high-

priority categories

Price vs. benchmarks

Renegotiate contracts and track savings

Optimization

Deploy

- Apr-Dec '15 -

Renegotiate contracts, track savings, and scale methodology to smaller contracts

Workforce Productivity: ~ \$58 Value in FY16

Feb-Mar '15 -

Stand up and train team Develop targeted productivity initiatives (e.g., workload

Establish cross-

DoD teams for

productivity improvement

initiatives

rationalization, spans

and layers)

Rapidly deploy productivity initiatives

initiatives

Design

Deploy productivity initiatives in highpriority processes, activities, and organizations

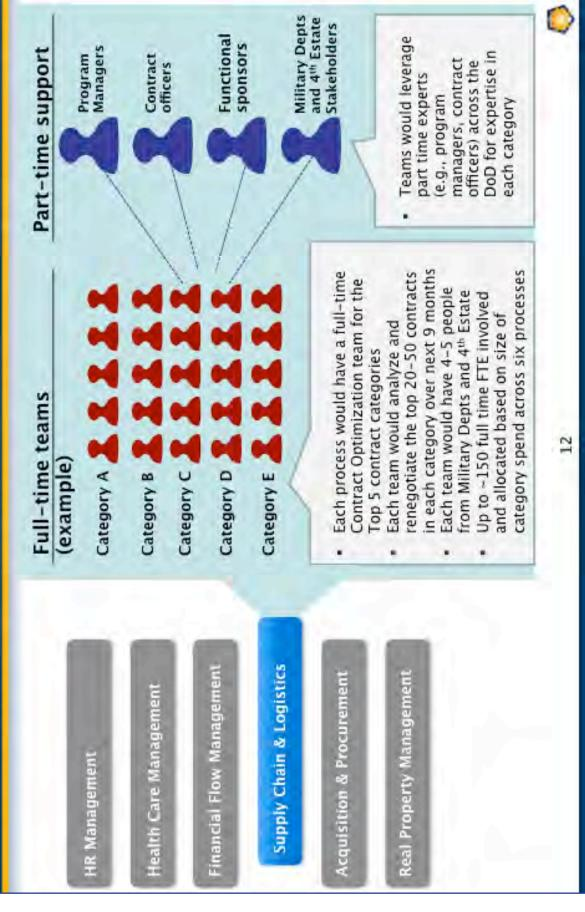
Align workforce planning and track savings

- Apr-Dec '15 -

Create workforce optimization strategy aligned to changes in productivity (e.g., early retirements)




Contract Optimization - Team Options



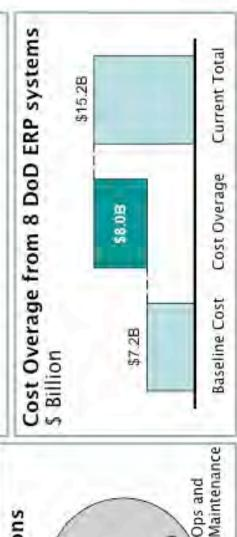
Dec Implement contract optimization program across Validate savings and Pilot the methodology in 3-5 contracts in each category Conduct intensive training program for full-time teams begin renegotiating Top 100+ contracts in each business process Track savings in central database and measure value capture on ongoing basis Create playbooks, templates, tools, and models contracts Oct **Contract Optimization FY15 Mobilization Timeline** Sep Begin to renegotiate or take other cancel or re-baseline contracts) actions to capture value (e.g., organizations (e.g., Military Depts and 4th Estate) Ensure resources span functions and cross-DoD Create prioritized set of contracts based on size, Create full-time teams to implement effort 13 complexity and contract terms Full-time teams would implement the methodology cross the high-Optimization program and train teams May Pilot Contract priority contracts Apr contracts Prioritize Stand up teams Feb

\$5-9 billion in potential productivity gains from IT Optimization FY16–20



Best practices and recommendations:

- 15-40%+ improvement in IT productivity and effectiveness. Levers include:
- 15-25% savings from application rationalization and consolidation
- 30%+ savings in strengthening investment cases, prioritizing requirements and eliminating low-ROI programs
 - 25-40% savings from increasing productivity of IT resources through lean and process redesign
 - 20–30% long-term savings through data center consolidation and cloud migration for targeted workloads



14

80

delivering successful

mplementations

effectively and not

S spent not used

business processes

modernizing and

Insufficient § dedicated to automating the

IT Spend in the Six Core Functions

Dev and Modernization

20

Accelerate IT Network and Data Center consolidation with Shared Services

Findings:

- Current organization separates IT and business staff into different reporting structures
- IT staff are independent entities spread across the agencies with inconsistent standards, quality, security and strategies, and often lack transparency
- Capital constraints often make basic improvements unachievable. Increasingly expensive to maintain and secure legacy systems*
- Industry resource pool to support legacy code is diminishing (new tech graduates don't want to be COBOL programmers)

Recommendations:

- Establish Information Technology Core Services as a shared-services organization
- Provide cloud provisioning and data pools to Innovation and Agility Support Services and Action Centers using self-service
- Manage large data pools, mastering key data records, and provide big data analytics and predictive insights across all enterprise business processes
- Use commercial business models to set targets and manage expectations
- Establish and track metrics to ensure compliance with intended goals
- Track savings and allow relocations to fund additional modernization efforts*

^{*} See DBB Report FY12-01, "DoD Information Technology Modernization: A Recommended Approach to Data Center Consolidation and Cloud Computing"



Consolidate print services and eliminate/ automate forms

Findings:

- Unmanaged and costly office output environment (copy/fax/print)
 - Low device to employee ratios (1:1, 1:2)
 - Decentralized/unmanaged print acquisition across many vendors
- Multiple sub-optimized internal mail and print facilities
- Inconsistent records management policies for retention/destruction compliance
- Reduce/eliminate massive manual forms use that are the result of poor systems and process automation

Recommendations:

- Move to Managed Print Services 20-30% savings opportunity [1]
- Consolidate to print management center of excellence with savings guarantees (25-50%)
- Establish composition and document management center of excellence internally or outsource to trusted partner
- Exploit plummeting cost of digital storage:
- Migrate from paper to digital archives
 Scan to searchable pdf's
- Update paper and electronic destruction policy and capabilities



Reduce risk – concentrate skills with **Legacy Migration Shared Services**

Findings:

- Considerable business process and application obsolescence
- Inconsistent performance metrics and reporting
- Poor operational, technical and financial transparency
- Substantial waste due to lack of standardization and territorial isolation
- Siloed data results in conflicting analytical views; no single-point-of-truth for data
- Pockets of excellence exist where new technologies have been successfully deployed
- Past implementation failures of largescale technology projects is a resistance multiplier to major change projects

Recommendations:

- Establish legacy migration production lines as a shared service. Build competency centers and best practices to dramatically reduce risk and accelerate change
- Adopt a "coexistence" strategy of old with new data to enable a "run the business while you change the business" approach. Existing systems remain intact and gradually decommissioned as legacy data migrates to a new platform to be virtualized and enhanced
- Adopt a modern adaptive enterprise architecture to provide the tools for dramatically accelerated and lower cost business process modernization
- Adopt a Multi-cloud architecture for ultra scale interfacing through a single, open source cloud foundry foundation, supported by a single DoD enterprise data architecture



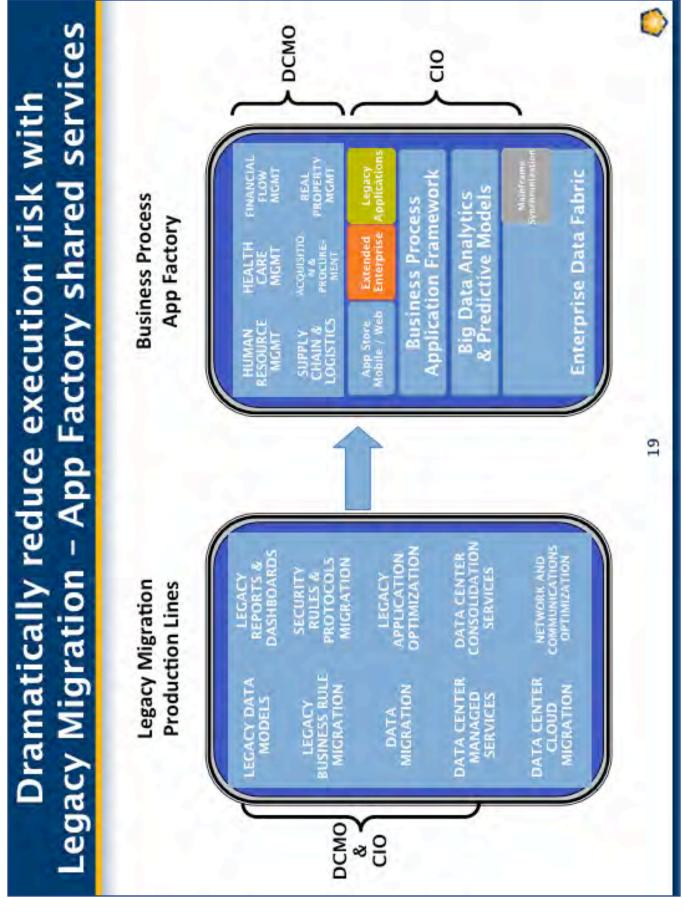
Accelerate results - Concentrate skills with Process Redesign Factory

Findings:

- Defense Agencies and military departments (Military Depts) have demonstrated "pockets of excellence" which need to be leveraged
- Few personnel are currently qualified for process redesign; have limited tools
- Training programs need to be expanded and accelerated
- Historically, successful redesign has required more effort and longer than expected time frames and has been "tribal" in nature
- Substantial business process suboptimization. Lack of inter-Service and Agency collaboration is a major obstacle to high performance modernization
- Capitol Hill constituency and regulations are critical design components

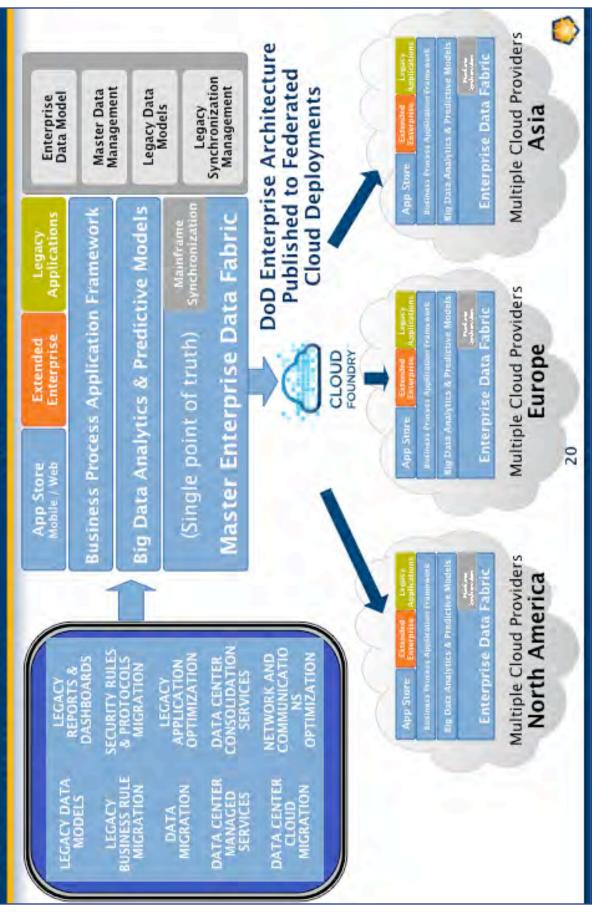
- Establish Business Process Application Factory as a shared service. Build competency centers and best practices to dramatically reduce risk and accelerate change.
- Create business "Process Champions" for each enterprise business process with responsibility for end to end performance, prioritization and productivity
- Focus on the 80/20. Each enterprise business process is comprised of many sub processes. Prioritize these sub processes for redesign by opportunity
- Establish "bold goals," i.e. 50% reduction in cycle time, 30% improvement in productivity, and multi year plans.
 Don't think incrementally, adopt big ideas
- Create hybrid business process innovation and agility centers staffed with business and technology domain experts, with Defense Business Council (DBC) oversight
- Establish DBC Innovation and Agility "Academy" to accelerate business process redesign skills development
- Align what gets recognized, reinforced, and rewarded with the business process performance improvement goals





Legacy Migration Production Lines

Business Process Application Factory



Innovation must be supported by culture change

- effective and streamlined business processes but will not, by themselves, achieve the savings and process improvements Technical solutions are an enabling tool for more efficient,
- Even in the private sector, only about 17% of fundamental change projects deliver their full potential [2]
- Large organization change experience over decades confirms that success is highly correlated to a few critical project dimensions:
- Strong, consistent top leadership
- Clear vision, aligned with strategy and widely communicated
- Effective governance structure with clear decision-making authority
- Defined accountability at all levels with reward and enforcement mechanisms
- Engaged workforce and supportive stakeholders



Design and Implement a DoD Change Strategy to Support Core Business Process Transformation

Findings:

- Consistent, committed, visible leadership, the sine qua non for driving successful change is challenging in the DoD environment. Sustained leadership of change is very different from private sector given the short tenure of both civilian and military top leaders
- A trans-DoD strategy and vision for change is extremely difficult in an environment of subcultures among Military Depts and defense agencies
 - Governance structures are diffused, clear decision-making authority is often fragmented or non-transparent
 - Despite decades of change programs, including some notable success, DoD has no institutionalized agenda or process for change management

- The DEPSECDEF and Service Under Secretaries commit to continued visible and powerful role leading transformation. Consider altering tenure policy for key project leaders
- The top governance structure is confirmed. Roles, authorities and accountabilities are established and widely communicated
- Business case is clearly articulated, and project scope, objectives, metrics and timetable are established, communicated and reinforced
- Leadership identifies and retains appropriate change management experts, internally and externally, to support organizational effectiveness, communications, external relations
- See DBB Report FY11-01, "A Culture of Savings: Implementing Behavioral Change in DoD"



Support Core Business Process Transformation (cont.) Design and Implement a DoD Change Strategy to

Findings:

- There are few performance measures and performance management practices in general use and they are inconsistent across civilian and military workforces
- Legacy of partially successful and unsuccessful programs, together with lack of wide recognition of successful projects, has created a cynical and change-resistant culture
- Experienced and trained experts in critical change components organizational dynamics, communications, stakeholder mapping, strategic external relations in short supply for major change efforts

- Identify performance management policies least supportive of change objectives and develop strategies to improve them. Set goals and targets for affected populations and actively use existing incentive programs to reward success
- Defuse negative perceptions of change by focusing on user/employee experience.
- Establish two-way communications channels (horizontal and vertical) within DoD, commit to transparent and frequent communication
 - Identify skills gaps and provide technical training
- Actively manage natural attrition trends to reduce workforce anxiety.
- Recruit change leaders at all levels of affected organizations and engage user community
- Consider strategies for early "quick wins" and publicize success, including celebrating change champions
- Build internal change management expertise



Support Core Business Process Transformation (cont.) Design and Implement a DoD Change Strategy to

Findings:

- Policies, regulations, protocols and politics, often controlled by external stakeholders and difficult to influence, can represent barriers to trans-DoD change efforts
- But there are some examples of successful large-scale change programs in the public sector and the government - e.g., Internal Revenue Service, Business Systems Modernization

- Revitalize training in LEAN/Six Sigma and other efficiency improvement techniques across core business processes
- Identify policies, practices and artificial constraints that handicap mission-critical improvements and develop influencing strategies to revise them
- Reset critical third-party relationships, including unions and suppliers, based on transparency, shared purpose, collaboration
- Create a detailed stakeholder map of external stakeholders and develop specific strategies for each to communicate, educate and influence as appropriate
- Identify DoD change management successes and use as case studies to describe critical success factors and integrate them into CBP Transformation plan

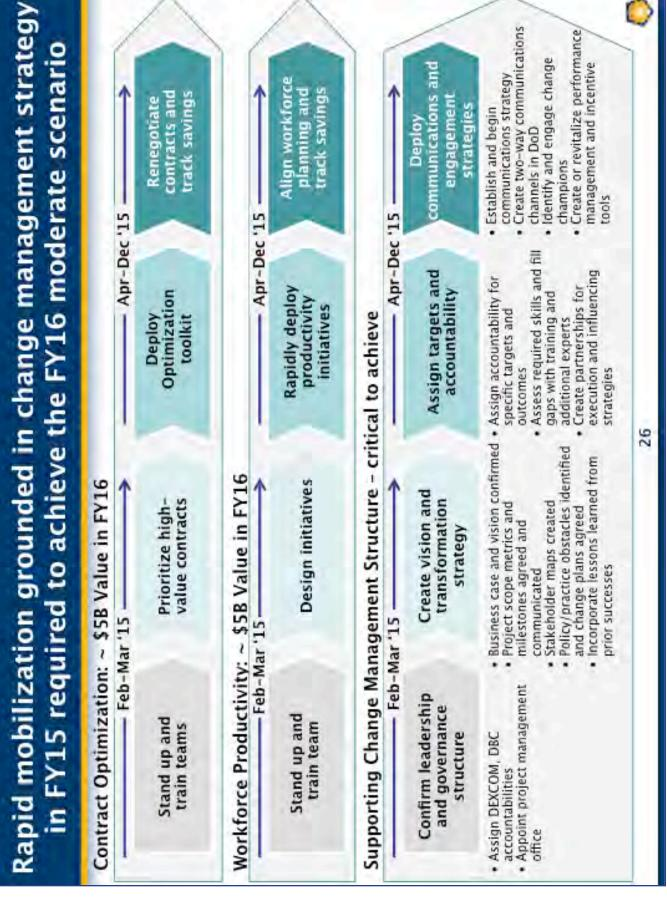


Critical Success Factors

- Fundamental redesign of core business processes what is the ideal future state?
- Committed and visible leadership
- Powerful vision statement
- Bold Core Business Process Transformation Change plan*
- Clear targets, objectives and metrics
- Dynamic two-way communication strategy with workforce and critical stakeholders
- Implementation of early retirement program*
- Incentives to retain critical talent during transition
- Focus on quick wins
- Acceleration of existing efficiency projects
- Organizational restructuring that creates permanent efficiencies*
- Strategies to break through internal and external obstacles

^{*} See D88 Report FY14-01, "Implementing Best Practices for Major Business Processes in the DOD," pp. 61-69 for Human Capital Management





The Prize

F-35 Fighter Wings 83 Air Force Moderate savings scenario of \$125 billion over 5 years could fund the below activities for 5 full years OR 10 Navy Carrier OR 50 Army Brigades

Strike Group Deployments

= 1 Air Farce Wing (Ops Graup L Carrier Strike Group
 (1 carrier + air wing, 1 attack sub, 5 surface combatants) = 1 Army Brigade Combat (~4,325 soldiers) (~36 aircraft) eam only

> Sources, CAPT Henry J. Hendrix, USN, "At What Cost a Carrier?," CNAS, March 2013: Army Force Management Division; and Selected Acquisition Report 2013 27

COMPLETE STUDY WITH FINDINGS AND RECOMMENDATIONS

PROVIDED TO THE BOARD ON JANUARY 22, 2015

Section C



Agenda and Task Group Members

- Task Group
- Terms of Reference Overview
- Approach
- Data Analysis Core Business Processes
- Findings and Recommendations
 - Change Management Practices
- Findings and Recommendations
- Appendices

Members

- Ms. Roxanne Decyk (Co-Chair)
- Mr. Kenny Klepper (Co-Chair)
 - Mr. Philip "Phil" Odeen
- Mr. Emil Michael



The Bottom Line

- We are spending a lot more money than we thought
- We can see a clear path to saving over \$125 billion in the next five years
- retirements and reducing services from contractors The greatest contributors to the savings are early
- billion saved in 2016 is worth 5 billion FY16-FY20 due to Early mobilization is the single biggest lever . . . Every the compounding effect
- "retention bonuses" in 2016 and 2017 to these key players within the organization is important. We propose granting Retaining institutional knowledge (keeping the "masters") as a powerful enabler
- addressed to achieve agility and innovation going forward Significant legacy technology obsolescence must be



Terms of Reference Overview

Provide Recommendations for:

- Modernizing our business processes and supporting systems
- Creating an agile enterprise shared services organization
- Leveraging industry best practices
- Consolidating IT "utilities" into a shared service
- Conceptual roadmap for staged modernization of an OSD principal staff assistant organization
- Enterprise cash flow model for business process economic and performance optimization
- Enterprise organizational structures to accelerate innovation and agility to end user communities
- Leveraging previous study recommendations



Approach

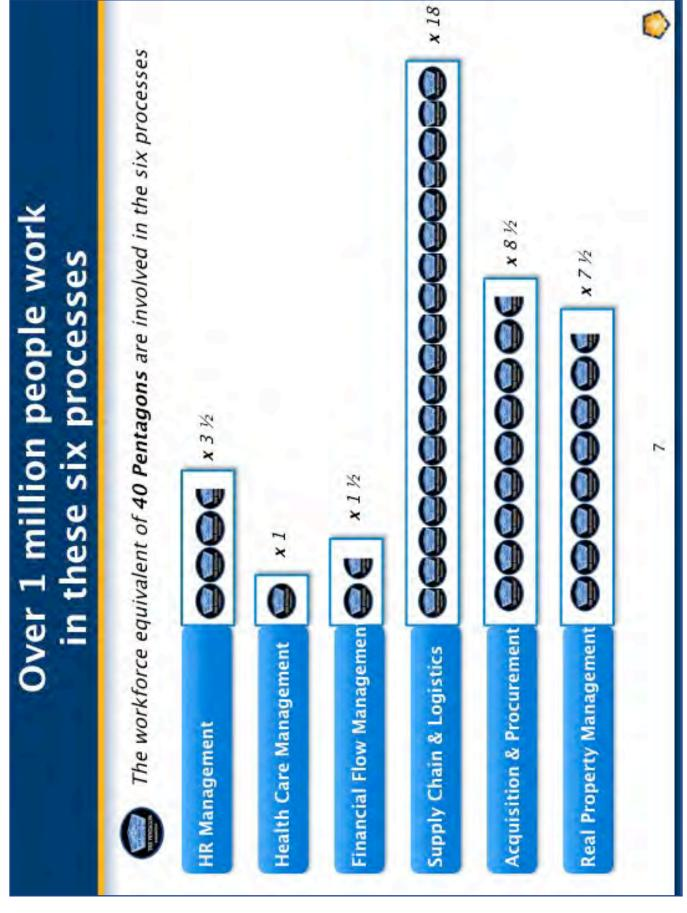
- Reviewed relevant literature and past DoD studies and reports
- Created a baseline of DoD labor costs across the six core lines of business and conducted analysis of the data
- Interviewed 85+ private industry and current/recent DoD senior military and civilian leaders on business process redesign and enterprise architecture
- Researched "best business practices" private sector, academia, think tanks, DoD, and Federal agencies
- Make actionable recommendations per Tasking from Deputy Secretary of Defense (DEPSECDEF)



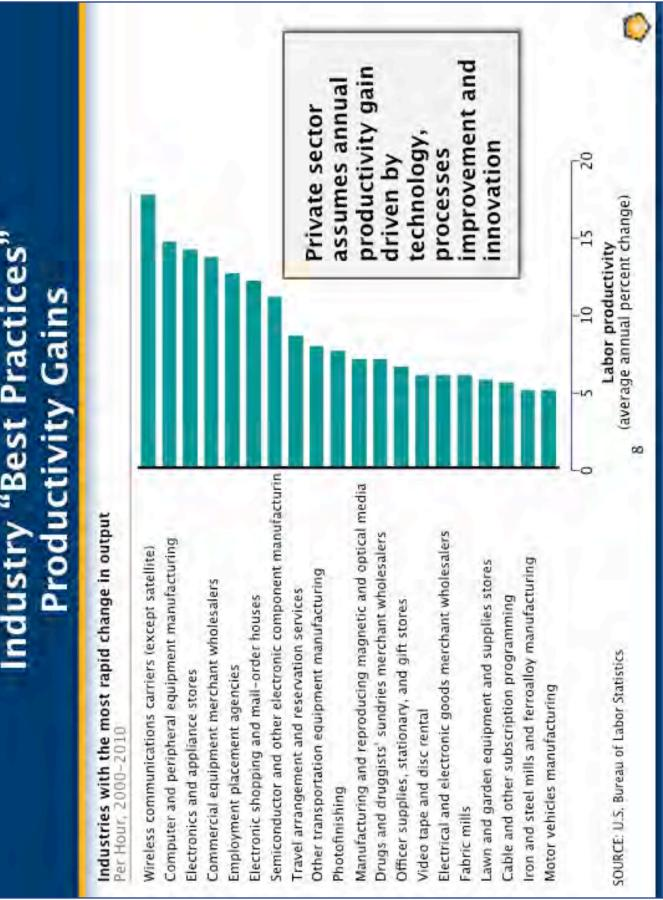
Admin costs ~\$670 billion FY 16-20 6 Core Business Processes (CBP)

	INNOVATION AND AGILITY COMMAND CENTER	N AND AGILI	TY COMMAN	JD CENTER	
Business functions	Army	Aîr Force	DoN	4" Estate	Totals (workforce / cost)
HR Management	\$4.98	\$2.18	\$3.18	\$1.38	84k workforce \$11.48
Health Care Management	\$1.68	\$0.58	\$0.78	\$1.38	30k workforce \$4.18
Financial Flow Management	\$1.18	\$1.48	\$1.18	\$1.88	41k workforce \$5.4B
Supply Chain & Logistics	\$14.88	\$10.18	\$16.98	\$10.2B	457k workforce \$52.1B
Acquisition & Procurement	\$12.28	\$8.58	\$12.98	\$4.28	207k workforce \$37.5B
Real Property Management	\$8.88	\$4.28	\$8.38	\$1.98	192k workforce \$22.68
Totals (workforce / cost)	337k \$43.4B	216k \$26.8B	345k \$43.28	116k \$20.68	1,013k baseline workforce \$134B baseline cost

Note: Fully burdened rate for CIVPERS and MILPERS based on CIVPERS Fringe Benefits Rates & Service Composite Rates. Includes active military personnel only. Numbers may not add due to rounding

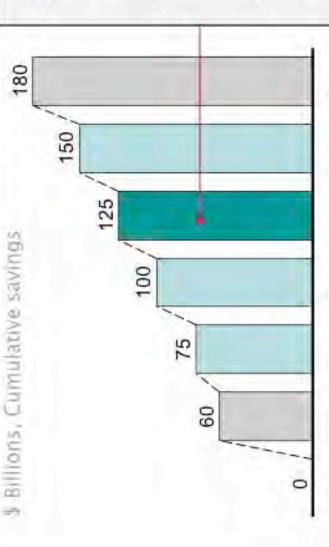


Industry "Best Practices"



4-8% annual productivity gain for DoD is a realistic goal

Cumulative savings over FY16-20



- The potential savings implies a productivity gain of 4-8% per year over FY16-20
- Private sector industries commonly show similar gains as part of 'business as usual'
- A portion (<10%) of the gains can be reinvested to modernize the department and fund warfighter needs

10% gain

gain

gain

gain

gain

gain

No

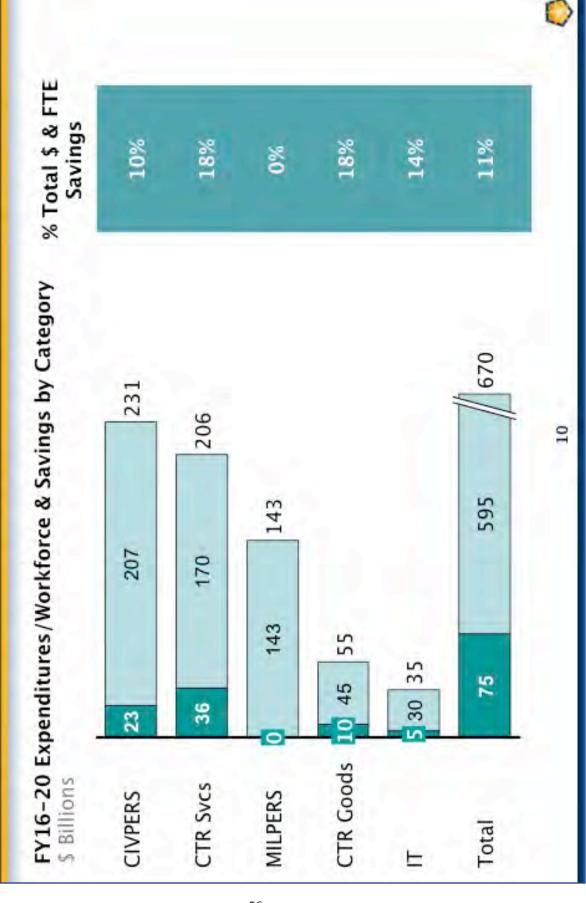
3%

2%

Annual productivity gain from FY16-20



Where the Base Case Savings Are



Savings Scenarios

Savings by Lever - Base Case Estimated Annual	r - Bas Estimat	ase Case nated Annual Savings (\$B)	al Savin	(\$8) s6		Total %	% savings
	2016	2017	2018	2019	2020		
Contracts	33	4	10	13	13	46	18%
Retirement	-	2	==	4	4	14	%9
Attrition	-	No.	2	2	33	6	**
1	0	0		+	+	9	14%
Total	10	11	11	21	22	75	11%
% savings from FY14	3%	8%	12%	15%	16%		
% productivity gain	,	2/0	470	3/10	2		


Savings by Level - Industrate Estimated Annu	Estimat	Estimated Annual Savings (\$B)	al Savin	(88) s6		Total %	% savings
	2016	2017	2018	2019	2020		1
Contracts	9	10	16	18	21	I	27%
Retirement	M	4	4	i.D	9	23	10%
Attnition	eX.	on	9	(D	7	23	10%
The state of the s	est.	2	2	7	EN.	6	25%
Total	12	20	27	31	36	125	19%
1% savings from FY14	966	15%	20%	23%	27%		
% productivity gain)	5%	200	3%	3%		

and for all many	Estimat	Estimated Annual	noual Savings (\$B)	(\$B) s6		Total	otal % savings
C motion of	2016	2017	2018	2019	2020	00	248/
0	2	2	2	4 0	0	0 0	400/
Remember	n	r	o	D		67	838
Attrition	7	era	43	40	2	23	4%
	7	2	2	- 2	2	6	25%
Total	21	23	28	32	42	150	22%
% savings from FY14	16%	17%	21%	26%	31%		
% productivity gain	1	2%	3%	5%	5%		

- Implies an initial 3% Year 1 savings and annual productivity gain ranging from 1%-5% over time
- Modest 5% savings in contracted spend
 - 100% backfilled personnel at lower GS levels
- Implies an initial 9% Year 1 savings and annual productivity gain ranging from 3%-5% over time
 - 10% Year 1 savings in contracted spend
 - Modest early retirement adoption
- Limited backfill of retirements and attrition
- Implies an initial 16% Year 1 savings and annual productivity gain ranging from 2%-5% over time
 - Aspirational 25% Year 1 savings in contracted spend
- Greater adoption of early retirement
 - Limited backfill at lower GS levels



"Warfighter Currency"



= 1 Air Force Wing (Ops Group 1 Carrier Strike Group
 (1 carrier + air wing, 1 attack sub, 5 surface combatants) = 1 Army Brigade Combat (~4,325 soldiers) ~36 aircraft) Team

Sources: CAPT Henry J. Hendrix, USN, "At What Cost a Carrier?" CNAS, March 2013: Army Force Management Division; and Selected Acquisition Report 2013

Rapid mobilization in FY15 required to achieve the FY16 moderate scenario

Contract Optimization: ~ \$5B Value in FY16

Feb-Mar '15 -Stand up and

value contracts Prioritize high-

train teams

Identify shortlist of optimization effort priority categories and define highcontracts for

Establish cross-DoD

process and build the playbooks for the methodology

teams for each

Price vs. benchmarks Modify requirements

- Apr-Dec '15 -Deploy Optimization

contracts and track savings

toolkit

track savings, and scale methodology to smaller Renegotiate contracts, contracts Optimize large contracts Bottom-up cost model

in each major category

Workforce Productivity: ~ \$5B Value in FY16

Feb-Mar '15

Stand up and train team

Establish cross-DoD teams for improvement productivity initiatives

Rapidly deploy productivity initiatives

Design

Deploy productivity initiatives in highpriority processes, activities, and organizations

productivity initiatives

Develop targeted

rationalization, spans

and layers)

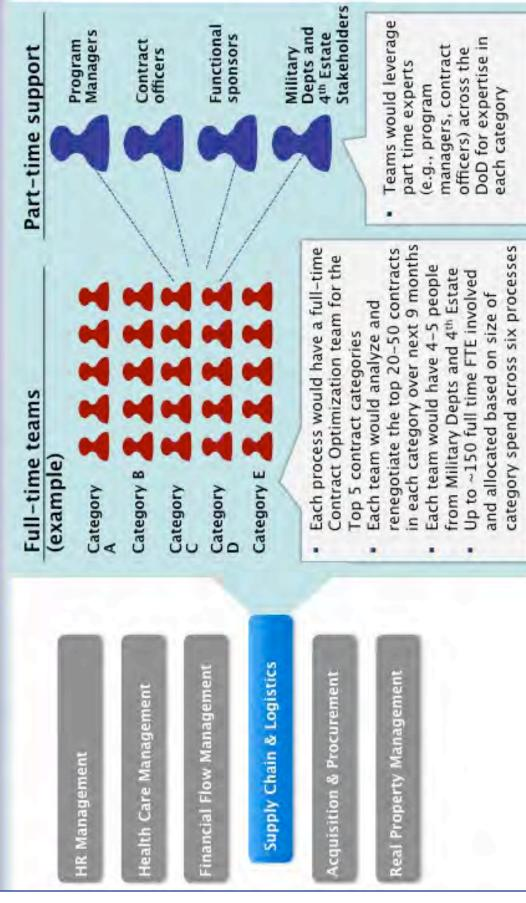
(e.g., workload

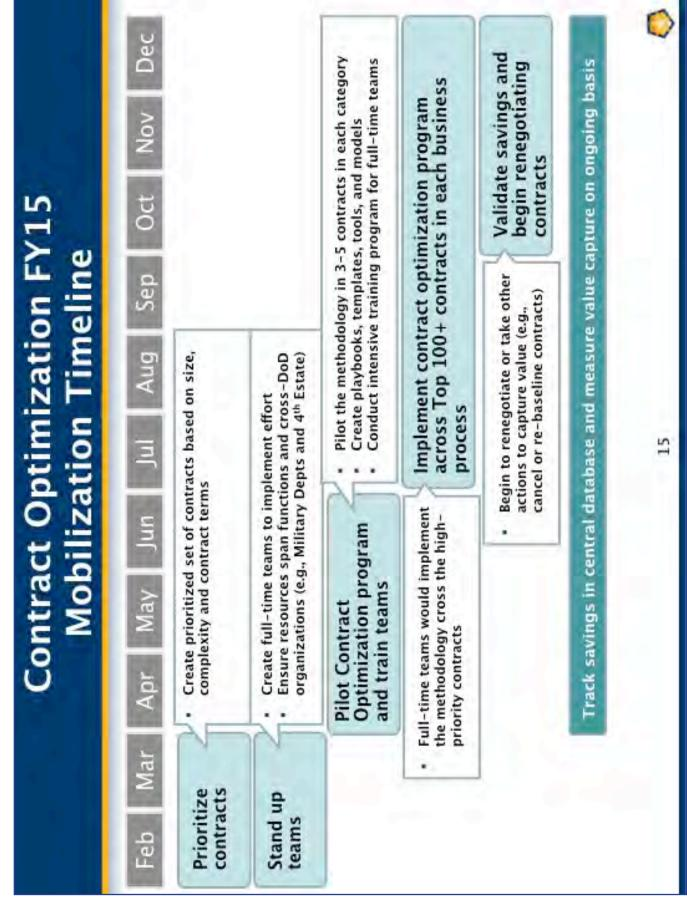
Align workforce track savings planning and - Apr-Dec '15 -

productivity (e.g., early optimization strategy aligned to changes in Create workforce etirements)

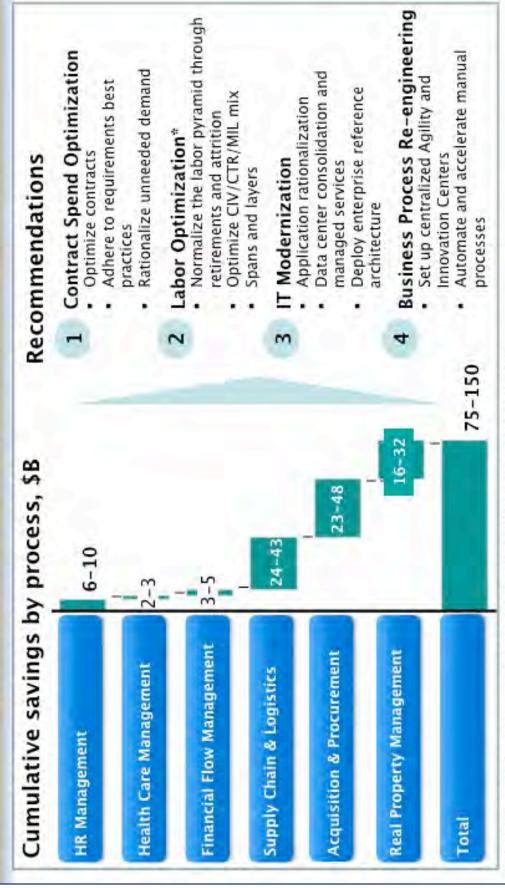


Contract Optimization - Team Options





Potential \$75-150 billion from productivity gains in FY16–20

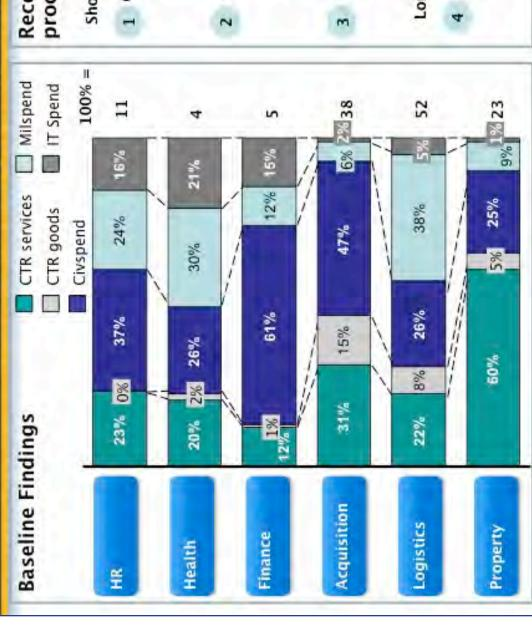


Note: These savings assumptions are net of any reinvestments estimates (>10%)

* See DBB Report FY14-01, "Implementing Best Practices for Major Business Processes in the DOD," pp. 61-69 for 'Human Capital Management - Staffing, Layers, and Spans of Control"



Each process has different levers for optimization



Recommendations vary by process

Short/Med term - 12-24 months

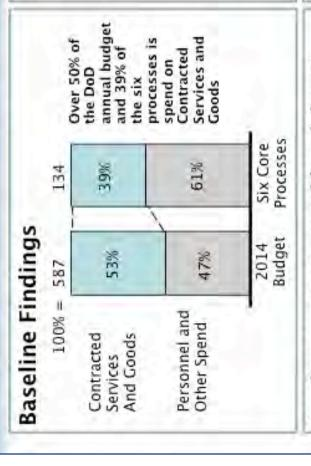
- 1 Optimize contract spend \$
- 65% of Real Property spend
 45% of Acquisition and
- Procurement
- Key lever across all processes
 Labor Footprint Optimization
- ~73% Financial Flow spend*
 ~65% Logistics spend*
 - ~53% of Acquisition and Procurement spend
- ~62% of HR spend*
 - Modernize IT
- 22% of healthcare spend
- 16% of HR spend

Long term - 3+ years

- 4 Business process transformation
 - Highest impact in HR, Financial Flow and Acquisition/ Procurement



Potential \$46-89 billion in productivity gains from Contract Spend Optimization FY16-20



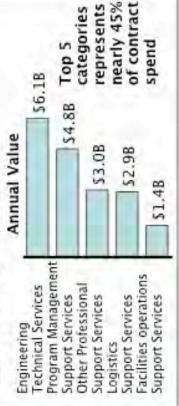
Best practices and recommendations

- Contracts Optimization of targeted categories 10-25% savings on contract spend from spend to capture value. Levers include:
 - More rigorous vendor negotiations
- Aggregating spend to gain economies of scale Reducing contract fragmentation
 - Increase productivity from labor contracts Rationalize demand (eliminate unneeded
- Modified requirements (e.g., eliminate "gold plating")

Top contract categories

Baseline contract spend breakdown*

Annual Value



represents 65% of the

\$5B

\$100M - \$250M

> \$250M

S50M - \$100M

525M - \$50M S10M - \$25M

548

contracts

~1% of

contracted

pueds

\$5B

SSM - \$10M

< 55M

\$178


annual

\$6B

Source: DoD Office of the Deputy Chief Management Officer. Jan 16, 2015.

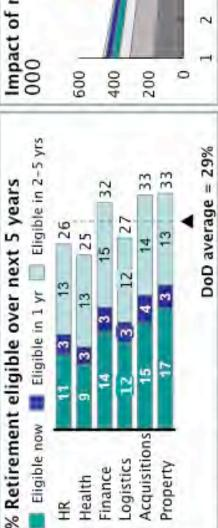



absorbed through retirement & attrition FY16-20 \$23–53 billion in productivity gains can be



Best practices and recommendations:

- 8-13% annual savings from Optimizing the Government Labor Footprint. Levers include:
- Optimize the labor pyramid for each process
 Evaluate organizational structures and remove unnecessary or excessive layers and increase spans*
- Review organizational structures to identify and reduce areas of complexity and redundancy
- Review and optimize civilian-contractor mix (e.g., could be increasing USG staffing and reducing CTR staff)
 - As core processes redesigned, military personnel freed up for other purposes






* See DBB Report FY14-01, "Implementing Best Practices for Major Business Processes in the DOD," pp. 61-69 for 'Staffing, Layers, and Spans of Control'




\$5-9 billion in potential productivity gains from IT Optimization FY16–20



Best practices and recommendations:

- 15-40%+ improvement in IT productivity and effectiveness. Levers include:
- 15–25% savings from application rationalization and consolidation
- 30%+ savings in strengthening investment cases, prioritizing requirements and eliminating low-ROL programs
 - ROI programs 25-40% savings from increasing productivity of
- IT resources through lean and process redesign – 20–30% long-term savings through data center consolidation and cloud migration for targeted workloads



IT Spend in the Six Core Functions

Accelerate IT Network and Data Center consolidation with Shared Services

Findings:

- Current organization separates IT and business staff into different reporting structures
- IT staff are independent entities spread across the agencies with inconsistent standards, quality, security and strategies, and often lack transparency
- Capital constraints often make basic improvements unachievable. Increasingly expensive to maintain and secure legacy systems*
- Industry resource pool to support legacy code is diminishing (new tech graduates don't want to be COBOL programmers)

Recommendations:

- Establish Information Technology Core Services as a shared-services organization
- Provide cloud provisioning and data pools to Innovation and Agility Support Services and Action Centers using self-service
- Manage large data pools, mastering key data records, and provide big data analytics and predictive insights across all enterprise business processes
- Use commercial business models to set targets and manage expectations
- Establish and track metrics to ensure compliance with intended goals
 Track savings and allow relocations to

fund additional modernization efforts*

* See DBB Report FY12-01, "DoD Information Technology Modernization: A Recommended Approach to Data Center Consolidation and Cloud Computing"



Consolidate print services and eliminate/ automate forms

Findings:

- output environment (copy/fax/ Unmanaged and costly office
- Low device to employee ratios (1:1, 1:2)
- acquisition across many vendors Decentralized/unmanaged print
- Multiple sub-optimized internal mail and print facilities
- Inconsistent records management policies for retention/destruction compliance
- Reduce/eliminate massive manual forms use that are the result of poor systems and process automation

- Move to Managed Print Services 20-30% savings opportunity [1]
- Consolidate to print management center of excellence with savings guarantees (25-50%)
- excellence internally or outsource to document management center of Establish composition and trusted partner
- Exploit plummeting cost of digital storage.
- Migrate from paper to digital archives Scan to searchable pdf's
- Update paper and electronic destruction policy and capabilities



Reduce risk – concentrate skills with Legacy Migration Shared Services

Findings:

- Considerable business process and application obsolescence
- Inconsistent performance metrics and reporting
- Poor operational, technical and financial transparency
- Substantial waste due to lack of standardization and territorial isolation
- Siloed data results in conflicting analytical views; no single-point-of-truth for data
- Pockets of excellence exist where new technologies have been successfully deployed
- Past implementation failures of largescale technology projects is a resistance multiplier to major change projects

- Establish legacy migration production lines as a shared service. Build competency centers and best practices to dramatically reduce risk and accelerate change
- Adopt a "coexistence" strategy of old with new data to enable a "run the business while you change the business" approach. Existing systems remain intact and gradually decommissioned as legacy data migrates to a new platform to be virtualized and enhanced
- Adopt a modern adaptive enterprise architecture to provide the tools for dramatically accelerated and lower cost business process modernization (see slide
- Adopt a Multi-cloud architecture for ultra scale interfacing through a single, open source cloud foundry foundation, supported by a single DoD enterprise data architecture



Accelerate results - Concentrate skills With Process Redesign Factory

Findings:

- Defense Agencies and military departments (Military Depts) have demonstrated "pockets of excellence" which need to be leveraged
- Few personnel are currently qualified for process redesign; have limited tools
- Training programs need to be expanded and accelerated
- Historically, successful redesign has required more effort and longer than expected time frames and has been "tribal" in nature
- Substantial business process suboptimization. Lack of inter-Service and Agency collaboration is a major obstacle to high performance modernization
- Capitol Hill constituency and regulations are critical design components

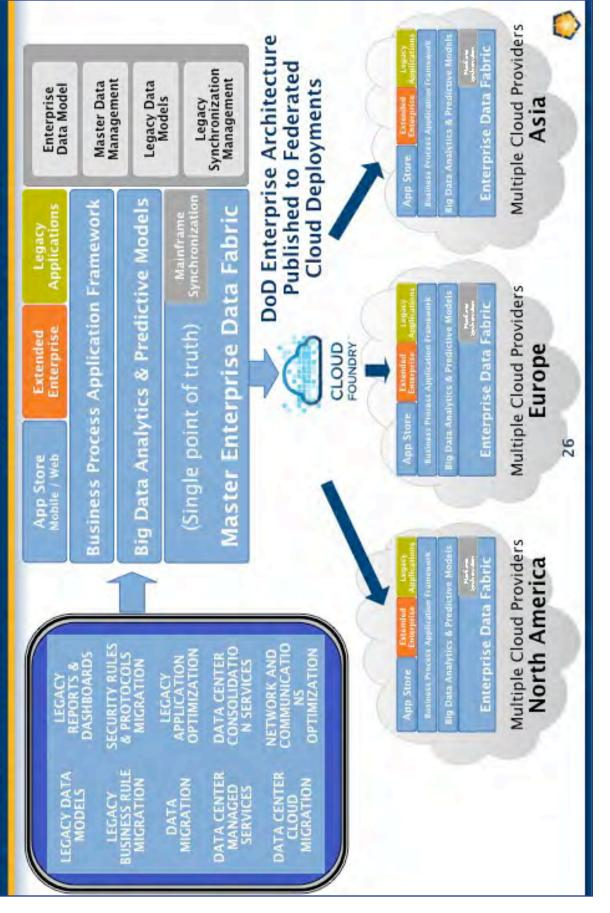
- Establish Business Process Application Factory as a shared service. Build competency centers and best practices to dramatically reduce risk and accelerate change.
- Create business "Process Champions" for each enterprise business process with responsibility for end to end performance, prioritization and productivity
- Focus on the 80/20. Each enterprise business process is comprised of many sub processes. Prioritize these sub processes for redesign by opportunity
- Establish "bold goals," i.e. 50% reduction in cycle time, 30% improvement in productivity, and multi year plans. Don't think incrementally, adopt big ideas
- Create hybrid business process innovation and agility centers staffed with business and technology domain experts, with Defense Business Council (DBC) oversight
- Establish DBC Innovation and Agility "Academy" to accelerate business process redesign skills development
- Align what gets recognized, reinforced, and rewarded with the business process performance improvement goals



Legacy Migration – App Factory shared services · DCMO 9 Dramatically reduce execution risk with PROPERTY erprise Data Fabric MCMT Application Framewor Big Data Analytics & Predictive Models **Business Process** App Factory Enterprise A CQUISITIO PROCURE-MENT NCMT App Store OGISTICS MCMT 25 COMMUNICATIONS OPTIMIZATION DATA CENTER CONSOLIDATION LEGACY APPLICATION OPTIMIZATION LEGACY REPORTS & DASHBOARDS SECURITY RULES & PROTOCOLS MIGRATION SERVICES Legacy Migration **Production Lines** LEGACY JSINESS RULE MIGRATION MODELS ATA CENTER MANAGED SERVICES DATA CENTER CLOUD DATA ICRATION **DCMO** 9 S

Legacy Migration Production Lines

Business Process Application Factory



Innovation must be supported by culture change

- effective and streamlined business processes but will not, by themselves, achieve the savings and process improvements Technical solutions are an enabling tool for more efficient, envisioned
- Even in the private sector, only about 17% of fundamental change projects deliver their full potential [2]
- Large organization change experience over decades confirms that success is highly correlated to a few critical project

- Strong, consistent top leadership
- Clear vision, aligned with strategy and widely communicated
- Effective governance structure with clear decision-making authority
- Defined accountability at all levels with reward and enforcement
- Engaged workforce and supportive stakeholders



Best Practices in Change Management Starts with Strong Leadership & Clear Governance

Strong Leadership and Governance Structure

- Leadership at the highest level, actively and visibly engaged is key
- management, human resources, communications and stakeholder Leader needs small team of highly competent advisors in change management available throughout the project
- Senior "business" leaders as well as functional leaders form the governance committee
- Strong project manager reports directly to highest leader

- High level committee or council appointed with relevant senior "business" and functional leaders
- Priority accountability for all members no deputies or substitutes
- Clear accountability for decisions, widely understood decision-making and dispute resolution rules
- Adequate resources (budget and expertise) to support change
- Full-time, experienced project manager with widely-recognized authority



Clear Vision & Defined Accountability are Key

Clear Vision

- Leader crafts the vision for change, aligned with organization's strategy and supported by a powerful case for change
- Vision is widely, frequently and consistently communicated
- Need to communicate with external stakeholders is recognized; the vision and case for change is communicated clearly and frequently to critical external stakeholders

Defined Accountability

- What gets measured gets done; leadership defines key metrics and milestones
- Accountability should be defined at all levels of execution. Key internal stakeholders must clearly understand their responsibilities
- Change champions throughout organization identified and supported
- Early successes are celebrated and rewarded
- Individuals resisting change are identified early and addressed swiftly and consistently
- Pay for performance tools actively applied



Success depends on an engaged workforce and collaboration with stakeholders

Engaged Workforce and Stakeholders

- appropriate through communication, collaboration and partnership Key external stakeholders identified, mapped and engaged as
- Communications with affected workforce and stakeholders is frequent, consistent and two-way - leadership listens and responds to feedback
- Transparency is critical project metrics and milestones, decision rules, progress, reward and enforcement structure
- the employee experience "employee-focused" are a priority and are Benefits to user community - "what's in it for me" - and recognition of made explicit
- User community actively engaged in redesigning work practices in collaboration with relevant functional and technical colleagues
- Successes are rewarded and celebrated. Champions are recognized
- Impact of communications is measured, qualitatively and quantitatively, to test if messages "are sticking"



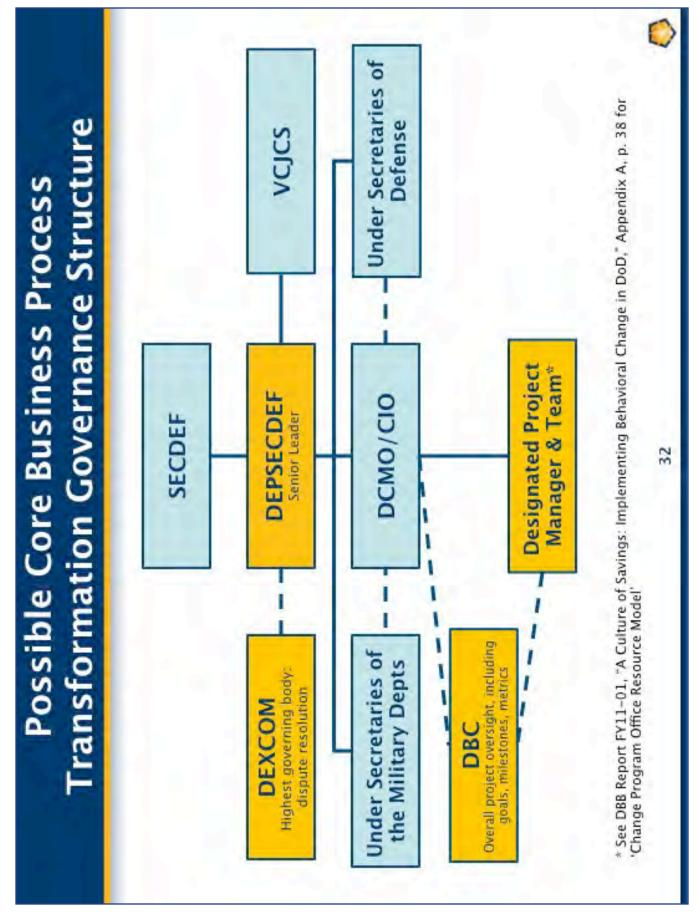
Design and Implement a DoD Change Strategy to Support Core Business Process Transformation

Findings:

- Consistent, committed, visible leadership, the sine qua non for driving successful change is challenging in the DoD environment. Sustained leadership of change is very different from private sector given the short tenure of both civilian and military top leaders
- A trans-DoD strategy and vision for change is extremely difficult in an environment of subcultures among Military Depts and defense agencies
- Governance structures are diffused, clear decision-making authority is often fragmented or non-transparent
 - Despite decades of change programs, including some notable success, DoD has no institutionalized agenda or process for change management

- The DEPSECDEF and Service Under Secretaries commit to continued visible and powerful role leading transformation. Consider altering tenure policy for key project leaders
- The top governance structure is confirmed. Roles, authorities and accountabilities are established and widely communicated (see slide 32)
- Business case is clearly articulated, and project scope, objectives, metrics and timetable are established, communicated and reinforced
- Leadership identifies and retains appropriate change management experts, internally and externally, to support organizational effectiveness, communications, external relations
- See DBB Report FY11–01, "A Culture of Savings: Implementing Behavioral Change in DoD"





Support Core Business Process Transformation (cont.) Design and Implement a DoD Change Strategy to

Findings:

- There are few performance measures and performance management practices in general use and they are inconsistent across civilian and military workforces
- Legacy of partially successful and unsuccessful programs, together with lack of wide recognition of successful projects, has created a cynical and change-resistant culture
- Experienced and trained experts in critical change components organizational dynamics, communications, stakeholder mapping, strategic external relations in short supply for major change efforts

- Identify performance management policies least supportive of change objectives and develop strategies to improve them. Set goals and targets for affected populations and actively use existing incentive programs to reward success
- Defuse negative perceptions of change by focusing on user/employee experience.
- Establish two-way communications channels (horizontal and vertical) within DoD, commit to transparent and frequent communication
- Identify skills gaps and provide technical training
 Actively manage natural attrition trends to reduce
 - workforce anxiety.
 Recruit change leaders at all levels of affected
- organizations and engage user community

 Consider strategies for early "quick wins" and
 publicize success, including celebrating change
 champions
- Build internal change management expertise



Support Core Business Process Transformation (cont.) Design and Implement a DoD Change Strategy to

Findings:

- Policies, regulations, protocols and politics, often controlled by external stakeholders and difficult to influence, can represent barriers to trans-DoD change efforts
- But there are some examples of successful large–scale change programs in the public sector and the government e.g., Internal Revenue Service, Business Systems

- Revitalize training in LEAN/Six Sigma and other efficiency improvement techniques across core business processes
- Identify policies, practices and artificial constraints that handicap mission-critical improvements and develop influencing strategies to revise them
- Reset critical third-party relationships, including unions and suppliers, based on transparency, shared purpose, collaboration
- Create a detailed stakeholder map of external stakeholders and develop specific strategies for each to communicate, educate and influence as appropriate
- Identify DoD change management successes and use as case studies to describe critical success factors and integrate them into CBP Transformation plan



Critical Success Factors

- Fundamental redesign of core business processes what is the ideal future state?
- Committed and visible leadership
- Powerful vision statement
- Bold Core Business Process Transformation Change plan*
- Clear targets, objectives and metrics

- Dynamic two-way communication strategy with workforce and critical stakeholders
- Implementation of early retirement program*
- Incentives to retain critical talent during transition
- Focus on quick wins
- Acceleration of existing efficiency projects
- Organizational restructuring that creates permanent efficiencies*

^{*} See DBB Report FY14-01, "Implementing Best Practices for Major Business Processes in the DOD," pp. 61-69 for 'Human Capital Management '



Critical Success Factors (cont.)


- Strategies to address identified obstacles, including:
- Internal practices and policies
- Supervisor training
- Use of performance management tools and incentives
- Better communication channels across the Military Depts
- External regulations, Congressional and Administrative practices and policies, long-standing relationships
- Title 10 -re-interpretation to reduce stove-piping and inefficiencies across Military Depts
- Tenure of senior leaders large-scale change requires 5-7 years of consistent top
- OPM regulations address constraints on civilian workforce management
- Longstanding relationships with core business process system suppliers who are key Congressional constituents – needs of the Department must come before parochial



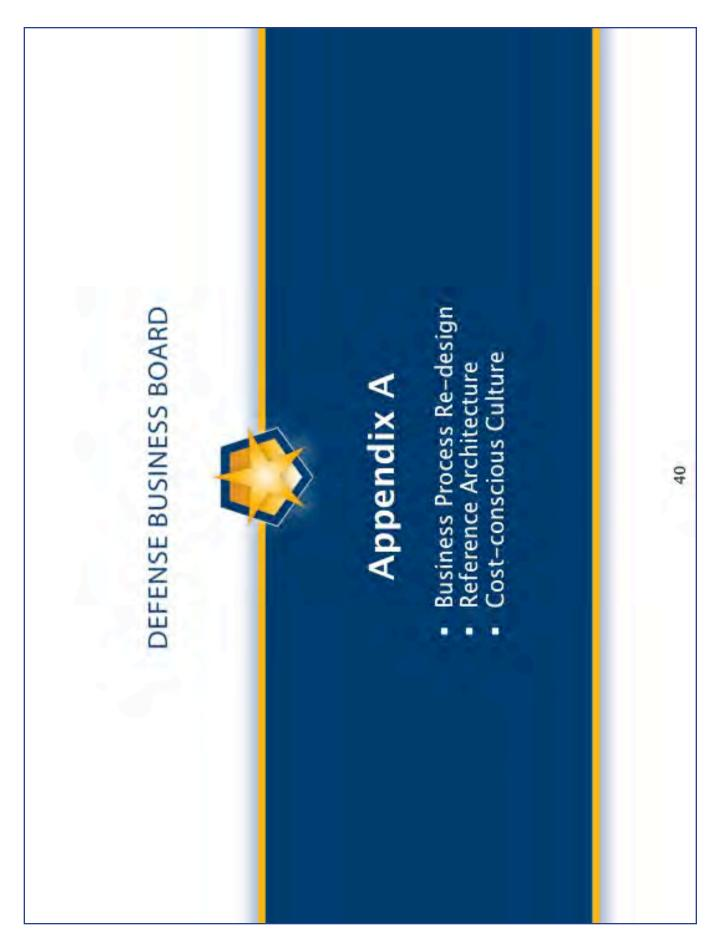
The Prize

savings over 5 years - money that can be redirected to complementary programs that can achieve \$125B+ in Rapid adoption of these recommendations will accelerate existing initiatives and introduce critical warfighter priorities

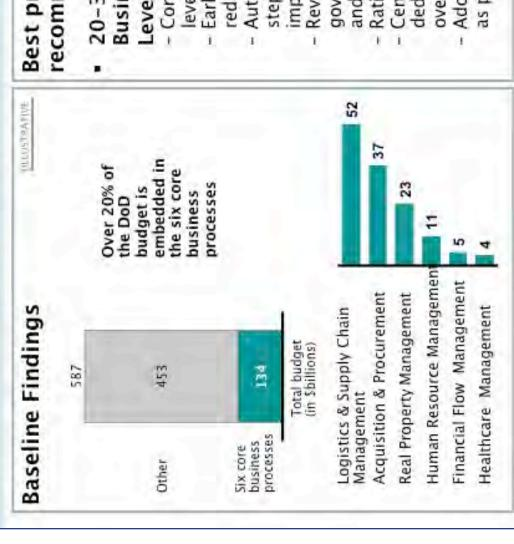








Business Process re-design improves Tools and support for the work force



Best practices and recommendations:

- 20-30%+ savings from End-to-End Business Process Transformation. Levers include:
- Consolidate overlapping functions to leverage economies of scale and skill
 - Early retirements can make these reductions much easier
- Automate processes to reduce manual steps and create a step-change improvement in cycle time
- Review organizational structures and governance to identify areas of complexity and redundancy
- Rationalize non-value added activities
 Centralize accountability and create a
- Centralize accountability and create a dedicated entity to track savings capture over time
- Adopt enterprise document management as part of redesign



Reference Architecture delivers an agile end-state **ENTERPRISE DATA** Its now a universal and local storage. Data was in silos Enterprise Data point of truth Management PRACTICE Master Data Information Warehouse Intelligence Framework Enterprise Business Model and enables the transformation to it single state of Central and Minimally intrusive to production systems LEGACY APPS Realtime CICS Adapter Side-by-side testing with legacy systems ■ No reinstallation — in-place migration Reasoning Real-Time Alerting & Roll-back capabilities at any time MOBILE Product EGACY DATABASES O A POR Contact 10 0 Customer 9 Virtualized, partitioned, Protected EXTENDED ENTERPRISE CLIENTS / PARTNERS Š

Create a cost-conscious culture

Findings:

- Government employee performance management policies and regulations are in theory more restrictive than those for contractors
- Regulations require civilian compensation be linked to performance. But this is ineffective because performance metrics are not widely adopted
- Military personnel can seldom be linked to performance via compensation and are rewarded with indirect benefits (e.g., decorations and promotions)
- Departmental productivity increases can be rewarded through savings reinvestment into other areas of the department
- Lack of cash flow and staffing transparency for current processes inhibit redesign business case development

- Build "base case" process performance metrics; prioritize areas with potentially high savings
- Liberally use available means of recognition (performance bonus, decorations, promotions)
- Develop financial understanding of enterprise business process optimization targets and the relevant transactional drivers
- Enterprise "process champions" lead the development of the business case, demonstrating self funding of modernization through productivity improvements
- Deploy productivity targets to the redesign teams and link to compensation
 - Establish process redesign schedule to leverage workforce retirement trends to absorb productivity gains. Consider additional multi-year productivity bonuses to achieve this schedule.
- See DBB Report FY11-01, "A Culture of Savings: Implementing Behavioral Change in DoD," for a more detailed analysis of obstacles to change and recommendations for achieving a cost-conscious culture



DEFENSE BUSINESS BOARD



Appendix B: Case Studies

- Internal Revenue Service (IRS)
- Logistics Support Agency (LÓGSA) Defense Integrated Military Human Resources System (DIMHRS) Expeditionary Combat Support System (ECSS) IBM

- PepsiCo Hewlett Packard (HP)
 - Lockheed Martin

Case Study: IRS

Business Systems Modernization (BMS)

Background

- management systems and core infrastructure projects intended to replace aging business Goal: Develop and deliver a number of modernized tax administration and internal and tax processing systems
- Cost: Multibillion dollar effort
- Scope: BMS is designed to improve and expand services to taxpayers and create internal business efficiencies; provides more reliable and timely financial management information to justify resource allocation decision and funding requests

Timeline

- 2007 IRS developed a high-level modernization vision and strategy to address program policies, procedures, and tools for developing and managing project requirements; and implemented the initial phase of several key automated financial management systems
- BMS remained on GAO's High Risk List (since 1995) due to challenges with:
- Improving processes for delivering modernized IT systems within cost and schedule estimates
 - Developing the cost and revenue information needed to support day-to-day decision making
 - Addressing outstanding weaknesses in information security
- (CADE 2) its cornerstone tax processing project to move individual taxpayer accounts from Early 2011 needed to successfully deliver BMS project Customer Account Data Engine 2 weekly processing to daily processing cycles
 - Improved its software development practices using the Capability Maturity Model Integration (CMMI), and in September 2012, IRS reached CMMI maturity level 3
 - CADE 2 named among top seven Federal IT acquisitions
- Starting in fiscal year 2012, Congress no longer required IRS to submit an annual expenditure plan. Was later removed from the High Risk List [3]



Case Study: IRS (cont.)

Business Systems Modernization (BMS)

Why it Worked

- Leadership
- Commissioner went to Congress to request funding for the database, a demonstration of commitment to a transformation project not seen before
- Chief Technology Officer's challenge to employees: Declared IRS would be will operate "now" as a World Class IT organization
- Implemented a vision and strategy
- Collaborated with stakeholders "suppliers" to build trust
- Invited suppliers to executive meetings and over time the suppliers began to work as part of the IRS organization and goals, not as competitive vendors
- Executive meetings were focused on identifying key problems to fix and not to point fingers at each other

Lessons learned

- Horizontal and vertical communications a priority internally and with external stakeholders
- Style of leadership and power of the vision: senior leaders took visible ownership of the project and took responsibility for the outcome
- Find a way to engage and inspire the workforce
- Operate in a metric-driven environment: set goals and deadlines, hold to them



Case Study: LOGSA The Value of Outsourcing

Background

- Goal: LOGSA wanted someone to come in and completely take over running the day-to-day data center, and to totally get out of doing this line of business
- Scope: Primary requirement was access to the data when needed; 24 hours, seven days per week

Why it worked

- To overcome resistance from acquisition and contracting experts, LOGSA educated and convincingly described the benefits of outsource managed
- Outsourcing allowed LOGSA to divest from buying, owning, and maintaining the Hardware required to run the Logistics Information Warehouse (LIW), to include costs associated with hardware licenses used to manage 28 terabyte of data

Lessons learned

market than DoD, and quicker to adopt cutting edge concepts and applications Private sector is much better at using techniques and programs on the current providing agility and efficiency



Case Study: LOGSA (cont.)

The Value of Outsourcing

Lessons learned

- Achieved 50% cost savings, monthly expenses decreased from approximately \$2M to \$1M*
- Able to transform its workforce
- Flat rate service fee, includes emergencies and associated repair costs; and service provider and be penalized for not fulfilling service agreement
- Managing changes to the applications falls under the opuses of the contract, which the services part is routinely reviewed and updated

* Source: Interview with Deputy Commander, LOGSA, Dec 2014



Case Study: DIMHRS ERP Implementation and Acquisition

Background

Goal:

- One system, one record of service for Active, Reserve and Guard personnel
- Largest commercial off the shelf (COTS) HR system and enterprise resource planning (ERP) implementation ever attempted

Cost

- Initial software development and deployment cost estimates from an independent source ranged from \$380M to \$1.28 [4]
 - September 2003, DoD awarded a \$281M contract to develop DIMHRS [5]
- By December 2008, estimated lifecycle costs rose from \$1.7B to \$16.1B [6]

Scope:

- Replace 80 separate legacy systems which processed over 3.4 million employees and retirees [7]
- Combine payroll and personnel functions for all four Services: Army, Navy, Air Force and Marines
- Army planned to be first to implement, followed by the Air Force, Navy and Marines



Case Study: DIMHRS (cont.) ERP Implementation and Acquisition

Background (cont.)

- Timeline: Began in 1998 with 10 year completion estimate
- October 2005, the Deputy Secretary of Defense established the Business Transformation Agency (BTA) to assume control the DIMHRS acquisition process
- May 2009, DoD determined DIMHRS will no longer be implemented as a total force capability
- systems and for the Marine Corps to continue using their Marine Corps Total Force System September 2009, decided to allow the Army, Navy, and Air Force to develop separate
- February 2010, DoD cancelled the program after 10 years and \$18 [8]

Why it failed

- Interaction between consultants and user community too little and too late
- Geographical location kept project team distant from user community
- Functional oversight over the development was ineffective
- Leadership did not break down siloed mentality and set priorities for the project. Overlapping and competing projects occurred simultaneously
- DIMHRS program lacked disciplined processes that included issue resolution, decision-making, and communication
- Unrealistic cost estimates

Called a "disaster" by Chairman of the Joint Chiefs of Staff ADM Michael Mullen [9]



Case Study: DIMHRS (cont.) ERP Implementation and Acquisition

Lessons learned

- Leadership: Need a champion with longevity
- Change management: Culture can be difficult to change
- Governance: Must have transparency; silos must work together
- Requirements: Must stabilize to stop "requirements creep" and focus on the business process, not the "rules"
- Execution: Must have set milestones, schedules, and managed scope and contract costs. Hold people accountable and responsible
- Data conversion: Data cleansing and data mastery allows for smooth interfaces and prevents "garbage-in and garbage-out" information
- Risk management: Requires candid and frank conversations to make decisive comprehensive decisions
- Congressional oversight: Politics, rather than technology, often sets the limits of what is allowed to be achieved [10]



Case Study: ECSS

Business Process Reengineering & Complying with Acquisition Best Practices

Background

- Goal:

- A fully-integrated logistics system that would replace an unspecified number of older, disparate systems
- Aimed to overhaul hundreds of computer systems to better manage global logistics and supply chain networks

Cost: \$1.18 over 8 years [11]

Scope:

- ensure a successful and seamless transition from old methods to new, more efficient ways of Business Process Reengineering (BPR) guidelines and management principles were mandated by several legislative and internal DoD directives and proven private sector principles to doing business
- and quantum leaps into how an organization does business with the goal to operate more successfully institute large-scale changes within their business, including changes arising from the merger or acquisition of other businesses. Helped introduce radical innovations BPR has proven effective in the private sector, allowing Fortune 500 companies to efficiently in furtherance of the organization operations

Timeline:

- growth. However, GAO reported that the estimated cost grew from \$38 in 2008 to \$5.28 in Began in 2004 with no approved program baseline; therefore no official estimated cost their Oct 2010 report [12]
- Cancelled in 2012



Case Study: ECSS (cont.)

Business Process Reengineering & Complying with Acquisition Best Practices

. Why it Failed

- accommodate new ways of performing their day-to-day tasks and not willing to Cultural resistance to change within the Air Force - users refused to alter their existing business processes in order for ECSS to succeed [13]
- implementation from inception to completion. High turnover also contributed program within senior Air Force leadership and lack of ownership to oversee Lack of leadership to implement needed changes - no champion for the to a loss of institutional knowledge [14]
- Inadequate mitigation of identified risks at the outset of the procurement properly implement a large commercial off-the-shelf (COTS) business system, not mindful early on of what business processes it needed to change to costly delays could possibly have been avoided or mitigated [15]

The Air Force lacked a clear objective and the organizational will to implement changes to its internal business practices [16]



Case Study: ECSS (cont.)

Business Process Reengineering & Complying with Acquisition Best Practices

Lessons Learned

- Root cause of failure was lack of leadership [17]
- Customizing commercial software is costly, there were over 150 modifications to the original contract, amounting to approximately \$527M obligated to program costs [18]
- Must stabilize program requirements
- Multiple governance structures led to confusion and duplication
- Strong governance is also necessary for effective change management keeping operational requirements that were defined early in the program from changing excessively [19]
- Air Force conducted its own internal "crash report" to gain lessons learned to ensure not to repeat the same mistakes



Case Study: IBM

The Value of Shared Services and Outsourcing

Background

- Goal: Increasing performance and benefits an organization can gain through the use of service delivery models (SDMs) defined as shared services, outsourcing or some hybrid combination [20]
- Scope
- Findings from the IBM 2010 Global CFO Study, with over 1,900 participating senior Finance executives, support the notion that adopting SDMs drives better value, scalability, efficiency and controls [21]
- The main driver of finance function efficiency is the adoption of "common" process and data standards
- Three key change enablers to address are;
- A flexible SDM, in the form of shared services, outsourcing or a hybrid combination
- Enterprise process ownership, which is an essential prerequisite for transformation to "common" processes and data
 - A common financial system that enables and sustains "common" processes and data

Why it worked

- Benchmarking study data analysis
- Over 350 participants quantified benefits that can be gained through the use of SDMs [22]
- Experienced material improvements of as much as 100% in efficiency, and reduction of 50% or more in costs associated with performing finance and accounting operations [23]



Case Study: IBM (cont.)

The Value of Shared Services and Outsourcing

Lessons Learned

- transaction volumes across general accounting and reporting, and finance operations The use of SDMs can be directly associated with lower process costs and higher
- The top quintile median performance companies in their per group that implemented a SDM are 200% more likely to achieve World Class performance, versus companies without a shared services or outsourcing model [24]
- SDMs have median costs as much as 60% lower and efficiency improvements more Across general accounting and reporting, analysis revealed companies that used that 40% higher [25]
- Analysis of individual processes within the finance payroll report time, revealed the SDM per group's total process costs are 29% lower, and personnel costs are 84%
- A SDM by itself is not the whole solution
- SDMs are optimized when deployed in conjunction with two foundational enablers" [27]
- Culture and discipline: Process and data standards, enabled by a global process owner, serve as gatekeepers" to maintain common processes. The SDM design and implementation should be a compelling value proposition to encourage enterprise adoption of the service model, process standards and underlying technology platform
- Common technology: Enabling common technology across finance and operations, such as common accounting and transaction processing application environment



Case Study: PepsiCo

Change Management and Communications Strategy

Background

- ~274,000 employees covering 200 countries. "One Version of the Truth" was a key objective for global headcount tracking and management for full-time, part-time, Goal: Transform PepsiCo's Human Capital Management (HCM) infrastructure and operating model from a decentralized to a harmonized global architecture for and contract employees with fully enabled Workforce Analytics [28]
- Cost: Multi-million dollar program with an expected internal rate of return of
- deployment of a single HR instance complete with HCM processes and tools capable systems deployment and integration of all transactional work (eg., payroll, benefits Scope: Involved the following interrelated components: (1) Harmonization and re-BPO providers, Shared Service enablement (In-sourcing and Outsourcing) through engineering of core global HR processes, (2) With strategic partners and scalable of providing transparency and networked services and analytics. For large scale operations (eg., US, Canada, Russia and Mexico) SAP payroll instance was used. and core HR transactions), (3) Retirement of 80-90 legacy systems and global Smaller scale operations utilized aggregated payroll BPO providers that were interfaced with the SAP HR infrastructure

Source: Interview with Executive Vice President, HR & Chief HR Officer, PepsiCo. Nov 2014



Case Study: PepsiCo (cont.)

Change Management and Communications Strategy

Background (cont.)

- Timeline:

- 2008-2010: Harmonization and re-engineering of core HR processes in US and Canada. SAP, Accenture and AON Hewitt (2009) contracted for a SAP HCM and Payroll deployment that involved an integrated end-to-end process between PepsiCo, AON Hewitt and other BPO providers with intent to deploy globally
- that included a global networked HR organization structure, and a cost effective 2011-2013: NA SAP successfully deployed with a roadmap developed for ROW service technology strategy that could be scaled as businesses mature
- 2014-2015: ROW deployment underway and on track to meet program milestones

Why it Worked

program milestones and metrics. Partners early involvement in the scoping Strong interdependent strategic partners focused on achieving aligned process is critical for program accountability and success



Case Study: PepsiCo (cont.)

Change Management and Communications Strategy

Lessons learned

- Leadership

- Transformational change must start at the top with a clear vision, end-state operating metrics and strong integrated functional governance
- The design, development and launch of a major program must be properly invested with strong leadership, appropriate internal/external talent expertise and trained employees capable of operating in the new environment
- organization their commitment and importance of the change. Transparency and trust program reviews with senior leaders is critical to ensure milestones are met, provide Appointment of an influential, disciplined and detail oriented Program Manager (PM) capable of leading a multi-faceted and complex transformation program. Regular support when required and through their visible involvement, demonstrate to the must be fully in place to deal with the complexity and issues that will surface
- engineering, utilization of an organization design company can support assurance of For large scale change that involves organization restructuring and process reboth efficiency and effectiveness of the end-state



Case Study: PepsiCo (cont.)

Change Management and Communications Strategy

Lessons learned (cont.)

Managing Change

- Key questions to ask and answer
- What is the degree of change the Leader and/or organization is trying and willing to make?
 - What benefit or deliverables will the change bring to the employees and organization?
- A multi-discipline Transformation Team must remain in place to provide continuity and see the change through critical inflection points
- processes. Business leaders must fully support the PM in harmonizing processes and discourage unnecessary customization (one of the key reasons costs spiral eaders must take the lead with support from IT in re-engineering business IT and the business leaders must work seamlessly together. The business in technology enabled transformation programs)
- Managing the "blockers" of change
- Leaders must clearly answer and regularly communicate to employees: Why should I? What's in
- employees in the design of the harmonized processes and end state organization structure. Opposing viewpoints are welcome if accompanied by alternative solutions fitting within the As part of the change management process, engage wherever possible, managers and
- Develop and deploy a capability building agenda for operating in the new model in advance of go-live timelines. Builds support for successful execution of the change
 - If "blockers" are in senior or middle management positions and not capable of embracing the change, they must be reassigned or exited to ensure success of the transformation



Case Study: PepsiCo (cont.)

Change Management and Communications Strategy

Lessons learned (cont.)

- Communications Strategy
- Communications and HR professionals must be initial and continual members of the fransformation Team as they are a key part of change management
- to the organization and employees. All other regular communications follow from this communication strategy must be developed that includes a foundational document to articulate the vision, key components of the change and quantification of the benefit foundational document to ensure consistency of messaging and enable building Communications must be multi-channeled and frequent. As early as possible, a commitment and momentum for the change
- messaging from the Transformation Team is one of the most impactful channels of Frequent leader-led communications and dialogue using aligned consistent communication to employees throughout the transformation journey



Case Study: Hewlett Packard (HP)

Leadership and Effective Communications

Background

- Goal: Effective communications in a large complex organization and creating a burning desire to embrace change for the good of the entire organization
- able to effectively manage during a down budget through strong leadership Scope: HP, one of the biggest 25 IT companies on the Fortune 500 list was and a communications strategy [29]

Why it worked

- CEO personally led the effort through strong leadership attributes and behavior
- A defined company rally cry, "HP Way Now"
- A set culture and HP values
- Communicated to groups of people; executive level, different tiers of management levels, partners, employees, etc.
- Messaging touched everyone to ensure all understood the purpose



Case Study: Hewlett Packard (cont.)

Leadership and Effective Communications

Lessons learned

- Clearly articulate the change and the future state, and why the change is happening, how the change will happen, and the benefits of the change
- Communicate early wins and successes to keep employees engaged and positively reinforce the change
- Map out the change journey for impacted audiences; define each stage of the journey in the words of the employee. Identify key moments of truth
- managers early in communication activities to position them to be change If you want to drive a change in behavior, the manager is critical. Engage
- Leadership engagement is critical to driving change; ensure your leaders are visible and available during the change
- Identify those who embrace change and use them as ambassadors to endorse and promote change
- In times of change emotions often overrule logic don't discount or ignore



Case Study: Lockheed Martin Strategic Communications Framework

Background

- Goal: Creating employee excitement and raise awareness to drive change
- principles of Lean and Six Sigma beyond the traditional manufacturing applications to help improve processes in administrative and support functions; including accounting, business Scope: Lockheed Martin, one of the world's largest defense contractors, took the development, payroll, human resources and procurement

Timeline

- In 1998, Lockheed Martin introduced its process improvement program, which included Lean and Six Sigma, evolved from a "best practices" approach to help integrate 17 heritage companies to a corporate way of life [30]
- After five years of Lean and Six Sigma deployment, Lockheed Martin had accrued more than \$48 in certified savings and introduced the methodologies to more than 5,000 leaders [31]

Why it worked

- Hired a professional agency to create and implement a strategic communications
- Executive leaders and change agents were trained and routinely met to exchanged lessons earned for continual effective messaging throughout the organization
- Leadership played a strong active role, "walked the talk" a set of behavior



Case Study: Lockheed Martin (cont.)

Strategic Communications Framework

Lessons learned

- Lack of understanding
- Lean and Six Sigma terms such as "Kaizen," "Takt time," "Muda," and "Green Belt" were completely foreign to Lockheed Martin employees
- Many employees were also skeptical of the change process, dismissing Lean and Six Sigma as the newest corporate "fad"
- The language of process improvement needed explanation and context to help change attitudes, perceptions and behaviors

Communicating effectively

- L.M. Dulye & Co. provided a strategic communications framework and a variety of effective and sometimes unconventional tactics [32]
- supporting change agents with meaningful stories from around the Corporation to help "sell" Created a strategy that was segmented to effectively address a diverse audience, helping those with less knowledge understand the importance and impact of successes; while their improvement strategies to corporate leaders
 - Customized multiple communications resources to capitalize on the prominence of 2-way, face-to-face and electronic media in the workplace
- Produced information tools to bolster manager's knowledge, both in introducing the initiative and providing frequent progress updates
- Developed a variety of electronic, virtual and in-person forums for leaders and change agents to share ideas, successes, challenges and to bolster knowledge and expertise on change





Footnotes & References

- "Xerox MPS Save Costs and Increase Your Office Productivity," Tallinn, 2012 September: p. 13 1)
- "From Now to Next i4cp, Executive Thinksheet: Organizational Change," i4CP Institute for Corporation Productivity: p. 1 2
- "High-Risk Series An Update," GAO-13-283, February 2013: p. 12 3
- "The Biggest PeopleSoft Implementation Ever Implications for Systems Engineering," Project Auditors, LLC: p. 8
- "Acquisition Decision Memo for the DIMHRS," DoD IG Report No. D-2010-041, Feb 5, 2010: p. 1 ŝ
- 6) Ibid., 7

113

- "The Biggest PeopleSoft Implementation Ever Implications for Systems Engineering," Project Auditors, LLC. p.
- "Army personnel database picks up where Pentagon left off," FWC, The Business of Federal Technology, Sean Lyngaas, May 2, 2014: p. 1 8
- Pid (
- 10) "The Biggest PeopleSoft Implementation Ever Implications for Systems Engineering," Project Auditors, LLC: p. 13



Footnotes & References (cont.)

- "The Air Force's Expeditionary Combat Support System (ECSS): A Cautionary Tale on the Need for Business Process Reengineering and Complying with Acquisition Best Practices," Staff Report, Permanent Subcommittee on Investigations, US Senate, July 7, 2014: p. 1
- 12) "Expeditionary Combat Support System: Root Cause Analysis," Institute for Defense Analyses, IDA Paper P-4732: p. iii
- 13) "The Air Force's Expeditionary Combat Support System (ECSS): A Cautionary Tale on the Need for Business Process Reengineering and Complying with Acquisition Best Practices," Staff Report, Permanent Subcommittee on Investigations, US Senate, July 7, 2014: p. 2
- 4) Ibid
- 15) Jbid., 3
- 16) "Senate report blasts Air Force for \$1.28 logistics system failure," Brian Everstine, Jul 10, 2014: p. 2
- 17) "The Air Force's Expeditionary Combat Support System (ECSS): A Cautionary Tale on the Need for Business Process Reengineering and Complying with Acquisition Best Practices," Staff Report, Permanent Subcommittee on Investigations, US Senate, July 7, 2014: p. 20
- 18) Ibid., 24
- 19) Ibid., 28



Footnotes & References (cont.)

"IBM benchmarks demonstrate the effectiveness of Service Delivery Models for Finance and Operations functions," IBM Global Business Services, Benchmarking Brief, August 2011: p. 1

21) Ibid.

22) Ibid.

23) Ibid.

24) Ibid., 2

25) Ibid.

26) Ibid., 5

27) Ibid., 6

28) "Global 2000," Forbes, May 2014, http://www.forbes.com/companies/pepsico/

29) "The 25 Biggest IT Companies On The 2014 Fortune 500," CRN, Rick Whiting, June 12, 2014: p. 23



Footnotes & References (cont.)

30) "Creating Employee Excitement - Lockheed Martin," L.M. Dulye & Co. p. 1

31) Ibid.

32) Ibid.

20



List of Interviews Private Sector

Amazon:

Steven Spano (BC Ret), General Manager, Defense & National Security Paul Bockelman, Senior Solutions Architect, US Federal/DoD Shannon Kellogg, Director Public Policy Jim Caggy, Solutions Architect

Edelman Associates:

Harlan Loeb, Global Practice Chair, Crisis & Risk Rob Rehg, Regional President, Washington DC

Hewlett Packard:

Marilyn C. Crouther, Senior Vice President & General Manager, Enterprise Services - US Public Sector Amanda Hume-Arellano, Human Resources Strategy and Employee Experience Caroline Atherton, Vice President, Global Talent Acquisition Gary Angelo, Senior Director, Strategy & Planning Jason Ferguson, Vice President, Transformation

Brian Hoffman, Vice President, Human Resources - Americas Region Dan Meade, Vice President, Total Rewards



List of Interviews Private Sector (cont.)

BM

Stephen Lubniewski, Partner & Vice President, Defense & Intelligence - Global Business Services Lisa Yarbrough, Partner, Strategy & Analytics, Public Sector - Global Business Services Marc Wangel, Leader, Strategy & Technology Team, Manager & Executive Architect Kevin Green (VADM Ret), Vice President, Defense & Intelligence - Federal Anne Altman, General Manager, US Federal Government & Industries Linda Sanford, Senior Vice President, Enterprise Transformation ra Gebler, Partner, Finance, Risk and Fraud Domain Leader Bruce Morlino, Client Director, Healthcare & Life Sciences Ed Lovely, Vice President, Enterprise Transformation

Northrop Grumman:

Kathy Warden, Corporate Vice President and President of Northrop Grumman Information Systems Mark Caylor, Corporate Vice President, President of Enterprise Services & Chief Strategy Officer Karen Lowe, Corporate Director, Army Mission Command, Cyber & Enterprise Linda Mills, Executive Vice President, Northrop Grumman Corporation Bernard McVey, Corporate Vice President & Chief Information Officer Robert McCaleb (BC Ret), Corporate Director Government Relations Christina Williams, Director, Enterprise Systems

Pivotal-EMC:

Richard Lamb, Vice President, Field Solutions Team Sudhir Menon, Key Architect, Gemfire & SQLFire Jags Ramnarayan, Chief Architect, "Fast Data" Products.



List of Interviews Private Sector (cont.)

Prov

Teresa Payne-Nunn, Senior Vice President, Mid-Atlantic & Federal Operations Marlon Miller, Director, Workflow Automation Solutions - Public Sector Roy "RG" Conlee, Senior Vice President, Chief Innovation Officer Mike Zimmer, President, Large Enterprise Operations - US Dr. David Chu, President, Institute of Defense Analyses

ndividuals:

Dr. Cynthia Trudell, Executive Vice President, Human Resources & Chief Human Resource Officer, PepsiCo David Fisher, Vice President & Business Transformation Officer, SRA International, Incorporation Danny Werfel, Director, Public Sector Practice, The Boston Consulting Group Mark Landy. Vice President, Enterprise Architecture, Johnson and Johnson Ference Milholland, Chief Technology Officer, Internal Revenue Service William Phillips, Principal in Charge of KPMG's Federal Advisory Unit Arnold Purano (MG Ret), Chief Executive Officer, The Punaro Group Dr. Warren Wilhelm, President, Global Consulting Alliance Amy Kates, Managing Partner, Kates Kesler



List of Interviews Government

OSD

Manuel Cardenas, Director, C4 & Information Programs Division, Cost Assessment & Program Evaluation Mark Krzysko, Deputy Director, Enterprise Information, Acquisition, Technology and Logistics (AT&L) HON Laura Junor, Principal Deputy Under Secretary of Defense for Personnel & Readiness (P&R) Christopher Miller, Program Executive Officer, DoD Healthcare Management System Philip Rodgers, Principal Deputy Director, Acquisition Resources & Analysis, AT&L Paul Peters, Acting Assistant Secretary of Defense Logistics & Materiel Readiness HON Alan Estevez, Principle Deputy Under Secretary of Defense for Acquisition LTG Ronnie Hawkins, Director, Defense Information Systems Agency HON Katrina McFarland, Assistant Secretary of Defense (Acquisition) Teresa McKay, Director, Defense Finance & Accounting Service Mary Snavely-Dixon, Director, Defense Manpower Data Center leffrey Tucker, Program Analyst, Enterprise Information, AT&L Michael J. Lincecum, Director, P&R Information Management

Defense Health Agency (DHA):

David Boweri, Director, Health IT

Dr. George Jones, Lead, DHA Pharmacy Operations Division & DoD Pharmacy Benefit CAPT James Poindexter, Acting Chief, Medical Logistics Division oseph Marshall Jr., Director, Business Support Directorate COL Scott Svabek, Acting Director of Procurement Gerard Rutkowski, Facilities Management LTG Douglas Robb, Director, DHA COL Guy Kiyokawa, Chief of Staff



List of Interviews Government (cont.)

Dept of Air Force:

LTG William Bender, Chief Information Officer Marilyn Thomas, Deputy Chief Management Officer

Dept of Army:

William Smith, Director, Business Transformation Directorate, Office of Business Transformation (OBT) Brad McCready, Acquisition Management Specialist/Lead Contracting Officer Representative, LOGSA LTG Mark Bowman, Director, Command, Control, Communications & Computers/Cyber, J6 eanne Brooks, Director, Technology & Business Architecture Integration David Martin, Deputy Commander, Logistics Support Agency (LDGSA) .TG Thomas Spoehr, Director, OBT

Dept of Navy:

Roy Wallace, Assistant Deputy Chief of Staff G-1

Robin Swan, Deputy Director, OBT

Barbara Hoffman, Former Chief Information Officer

Government Accountability Office:

Cathleen Berrick, Managing Director of Defense Capabilities & Management Carol Chu, Director, IT Acquisition Management Issues David Hinchman, Assistant Director, IT Michael Holland, Assistant Director, IT Eric Winter, Assistant Director, IT



List of Interviews Government (cont.)

American Federation of Government Employee:

J. David Cox Sr., National President John Threlkeld, Assistant Legislative Director Sheila McCready, Defense Consultant

Oak Ridge National Laboratory:

Jeremy Cohen, Program Manager, Centers for Medicare & Medicaid Services Modernization Project Jeremy Archuleta, Computational Data Analytics Group



Task Group Biographies

Section D



Roxanne J. Decyk
Former Executive Vice President,
Royal Dutch Shell

Roxanne Decyk retired in 2012 from the position of Executive Vice President, Global Government Relations for Royal Dutch Shell.

Previously, she was a member of the Executive Committee of Royal Dutch Shell plc, and served as Corporate Affairs and Sustainable Development Director, Chief of Staff for Shell Oil Company, and head of strategy for Royal Dutch Shell.

Ms. Decyk has also held senior positions with Amoco Oil Corporation and Navistar, formerly International Harvester Company. Early in her career, she practiced law with a major U.S. firm and worked in the advertising and public relations fields.

Active in a number of international industry and community organizations, Ms. Decyk has served on the boards of several companies in both the U.S. and the U.K., and currently is a non-executive director of Petrofac Ltd., Ensco Plc, DigitalGlobe Inc. and ATK. She currently chairs the ATK compensation committee, has chaired remuneration, governance, nominating and audit committees, and has been awarded the Directors Choice Award. She serves as president and a trustee of the Georgia O'Keeffe Museum. In 2013, she was appointed to the Defense Business Board, which advises the Secretary and Deputy Secretary of Defense and other senior government leaders when a private sector perspective is useful. Ms. Decyk has served on the Subcommittee for Capacity Building and Skills Training of the International Council on Women's Business Leadership for the U.S. State Department, and is a member of the Council on Foreign Relations, and the Chicago Council on Global Affairs.

Ms. Decyk graduated from the University of Illinois with a degree in English literature and advertising, and from Marquette University with a Juris Doctor.

In addition to her portfolio of international corporate and philanthropic boards, she continues her research and lecturing on comparative international governance and sustainable development topics, and is a Ford Scholar at the Ford Center for Global Citizenship at Northwestern University.



Kenneth KlepperFormer Present & Chief Operating Officer,
Medco Health Solutions

Mr. Klepper is a successful executive with a diverse set of experiences. He served as President and Chief Operating Officer of Medco Health Solutions until 2012.

Mr. Klepper was recruited to Medco Health Solutions in 2003 where he was part of a leadership team that spun the troubled company out from Merck with an initial market cap of \$5.6 billion. Under his leadership, the Fortune 500 company achieved many

financial and industry recognitions, including the No. 1 position in the category "Health Care: Pharmacy and Other Services" on Fortune's Most Admired Companies List from 2007 to 2012. In 2012 Medco was successfully sold for \$29 billion.

From 1995 to 2003 Mr. Klepper was an executive at Empire Blue Cross Blue Shield of New York, the nation's largest Blue Cross franchise. He was the first executive recruited to the CEO's turnaround team to help the company recover from near bankruptcy. Within twelve months, financial stability was achieved and the ensuing years of rapid and profitable growth enabled a successful IPO to a publicly traded company in 2002.

On September 11, 2001, Empire's headquarters was the second largest tenant in the World Trade Center, with 2,000 personnel occupying ten full floors in Tower One and below ground space in Tower Two. Empire lost eleven people in this tragedy. Mr. Klepper was responsible for disaster recovery and the many difficult consequences of the attack. These recovery efforts were singled out and recognized by a Harvard Case Study titled, "The Worst That Could Happen." Overcoming this disaster and recovering the company with minimal lasting operation's disruption was key to the company being positioned for its successful IPO in 2002.

From 1991 to 1995 Mr. Klepper served at CIGNA Health Care where he was responsible for establishing the practice of Business Process Quality Management for CIGNA's California Healthcare operations. Due to the impact of his programs, he was promoted within fourteen months and moved to reporting to the President where he was given national responsibility for CIGNA's provider operations, a critical but troubled part of the company.

Prior to his roles at CIGNA, Mr. Klepper spent nineteen years in the energy industry where he was responsible for Chemical Plant and Refining operations. This experience led to a unique understanding of the intersection of critical process management, advanced computer control, and industrial scale operations.

Mr. Klepper currently serves on the Board of Directors at Diplomat Pharmacy, Inc.

Mr. Klepper is a member of the Defense Business Board and the Chief of Naval Operations Executive Panel, where he has proudly served four CNOs. He also serves on the Board of Directors at the United States Naval Institute.

Mr. Klepper resides in Franklin Lakes, NJ with his wife and has two grown children. He is an avid outdoorsman enjoying sport fishing, motorcycle riding and the study of history.



Emil Michael

Senior Vice President of Business at Uber Technologies, Inc.

Emil Michael is the Senior Vice President of Business at Uber Technologies, Inc., an Internet start-up based in San Francisco, CA. In addition, he is an investor/advisor in and to several other technology companies, including: Boku, Bureau of Trade, ChatID, Codecademy, Evolv, Flipborad, Fonality, IfOnly, GroupMe (sold to Skype), Jawbone, Jelli, Lookout, Picadee, RingCentral, Rockmelt, SignNow, SnipIt, SweetGreen, Swipely, Taser, ThinkFuse (sold to Salesforce.com), Xobni and ZocDoc. Previously, Mr. Michael was

the Chief Operating Officer and member of the Board of Directors of Klout, Inc., Senior Vice President of Field Operations at Tellme Networks, Inc. (sold to Micrsoft) and an associate in Goldman Sachs' Communications, Media and Entertainment Group in New York City.

Mr. Michael served as a White House Fellow to the Secretary of Defense from 2009 through 2011. He is a graduate of Harvard University with an AB degree in Government and Stanford Law School where he received a JD. Emil currently lives in San Francisco.



Philip A. Odeen
Corporate Board Director,
Former Chairman AES Corporation & Convergys

Phil Odeen is the non-executive Chairman of AES, an international power company and Convergys, a leading outsourcing company. He is former chairman of Avaya Inc., as well as Reynolds & Reynolds, and served as interim CEO of Reynolds & Reynolds from 2004-2005. From the fall of 2005 until mid 2006, Mr. Odeen served as CEO of QinetiQ North America, a leading U.K. defense technology company and supported the company's expansion. He continues to serve on their U.S. Board.

Earlier, Mr. Odeen was Chairman and CEO of TRW, a major industrial corporation providing advanced-technology products and services primarily in the automotive, defense, and aerospace sectors, which was acquired by Northrop Grumman in 2002. Prior to becoming Chairman, he was a member of TRW's Management Committee and responsible for TRW's \$3 billion Systems and Information Technology business. He also served as executive Vice President of Washington, DC operations.

Mr. Odeen was President and CEO of BDM, which TRW acquired in 1997, and directed its growth and evolution as a multi-national information technology (IT) firm. Under his leadership, BDM grew from under \$300 million in revenue to over \$1 billion in five years. Mr. Odeen served as Vice Chairman Management Consulting Services, at Coopers & Lybrand, where he directed a practice of 2,500 consultants in 30 cities across the United States. Earlier, he served as Managing Partner of the firm's public sector practice for 13 years. From 1973 to 1978, he was Vice President of the Wilson Sporting Goods Company.

Mr. Odeen has served in senior positions with the Office of the Secretary of Defense and the National Security Council staff. He was Principal Deputy Assistant Secretary of Defense (Systems Analysis) and later led the Defense and Arms Control staff for then-National Security Advisor, Henry Kissinger. In 1997, Secretary of Defense William Cohen selected Mr. Odeen to chair the National Defense Panel. He is a member of the Chief of Naval Operations Executive Panel, and was a member and former Vice Chairman of the Defense Science Board. Mr. Odeen is a Fellow of the National Academy of Public Administration.

List of Acronyms

Section E

LIST OF ACRONYMS

ADMIN Administrative
APP Application

BMS
Business Systems Modernization
BPO
Business Process Outsourcing
BPR
Business Process Reengineering
BTA
Business Transformation Agency
CADE
Customer Account Data Engine

CAPT Captain

CBP Core Business Processes
CEO Chief Executive Officer
CFO Chief Financial Officer
CIO Chief Information Officer

CIV Civilian

CIVPERS Civilian Personnel

CMMI Capability Maturity Model Integration
CNAS Center for a New American Security

CO Company

COTS Commercial off the Shelf

CTR Contract

DBB Defense Business Board
DBC Defense Business Council

DCMO Deputy Chief Management Officer
DEPSECDEF Deputy Secretary of Defense

DEPTS Departments
DEV Development

DEXCOM Deputy Executive Committee

DIMHRS Defense Integrated Military Human Resources System

ECSS Expeditionary Combat Support System

ERP Enterprise Resource Planning

FF Financial Flow

FTE Full-time Equivalent

FY Fiscal Year

GAO Government Accountability Office

GS General Schedule HC Human Capital

HCM Human Capital Management

HP Hewlett Packard HR Human Resource

IRS Internal Revenue Service
IT Information Technology

LIW Logistics Information Warehouse

LOG Logistics

LOGSA Logistics Support Agency

MIL Military

MILPERS Military Personnel

OPS Operations

OSD Office of the Secretary of Defense

PDF Portable Document Format

PM Program Manager PROC Procurement

ROI Return on Investment
ROW Remote Operational Web
RPM Real Property Management

SAP Systems Application and Products

SDM Service Delivery Model SECDEF Secretary of Defense

TECH Technology US United States

USG United States Government

USN United States Navy

VCJCS Vice Chairman Joint Chiefs of Staff

Bibliography

Section F

BIBLIOGRAPHY

American Print Management, e-LYNXX Corporation. Print Management Program Offers Compelling Return on Investment Without Up-front Investment or Risk. 2010.

Army Brigade Combat Team FY14 Estimated Costs. Office of the Deputy Chief Management Officer. January 20, 2015.

Average yearly cost of a combat coded 24 Primary Assigned Aircraft F-16 Squadron. Office of the Deputy Chief Management Officer. January 21, 2015.

Brian Everstine. Senate report blasts Air Force for \$1.2B logistics system failure. July 10, 2014.

Center for a New American Security. At What Cost a Carrier? Disruptive Defense Papers. Captain Henry J. Hendrix, US Navy (Ph.D.). March 2013.

Centers for Medicare & Medicaid Services. Section 6402(a) Solution Approaches: Linked Data Application Functionality and Logical Integration to Enable Analytics. Oak Ridge National Laboratory. September 2013.

- » Section 6402(a) Solution Approaches: Software Infrastructure Report Integrating Provider Databases into Linked Structures. September 2013.
- » Section 6402(a) Concept of Operations Evaluation and Toolkit. June 2013.
- » Big Data' in health care: How good is it? Sreenivas R. Sukumar, Natarajan Ramachandran, and Regina K. Ferrell. 2014.
- » Concept of Operations for Knowledge Discovery from "Big Data" Across Enterprise Data Warehouses. Sreenivas R. Sukumar, Mohammed M. Olama, Allen W. McNair and James J. Nuta. 2014.

CRN, Rick Whiting. The 25 Biggest IT Companies On The 2014 Fortune 500. June 12, 2014.

Defense Acquisition University. Introduction to Defense Acquisition Management. Brad Brown. August 2010.

Defense Business Board. Business Management Modernization Program Report. May 2005.

- » DoD Information Technology Modernization: A Recommended Approach to Data Center Consolidation and Cloud Computing Report. FY12-01.
- » Global Logistics Management Report. FY11-07.

- » Implementing Best Practices for Major Business Processes in the Department of Defense Report. FY14-01.
- » Innovation and Cultural Change Report. May 2006.
- » Management Information Report. December 18, 2002.

Defense Science Board. Department of Defense Policies and Procedures for the Acquisition of Information Technology. March 2009.

» The Impact of e-Business on DoD Acquisition Processes. July 2002.

Deloitte. Tech Trends 2013 Elements of postdigital. 2013 Technology Trends.

Department of Defense, RefID: F3240A3. 2014 Congressional Report on Defense Business Operations. March 11, 2014.

Department of Defense, RefID: B-C61E52D. *Strategic Management Plan, The Business of Defense, FY2014-2015.* July 1, 2014.

Director, Architecture & Interoperability, Office of the Department Defense Chief Information Officer. *Department of Defense Enterprise Roadmap.* Submission of the Office of Management and Budget. 2013-2014.

Forbes. Global 2000. < http://www.forbes.com/companies/pepsico/ > May 2014.

Gartner, Industry Research G00246516. *Predicts 2013: Government IT will be Disrupted by the Nexus of Forces.* November 15, 2012.

General Raymond Odierno's testimony to the Senate Arms Services Committee. CHARRTS No.: SASC-13-003. April 08, 2014.

Government Accountability Office -13-283. *High-Risk Series An Update.* February 2013.

i4CP Institute for Corporation Productivity. From Now to Next – i4cp, Executive Thinksheet: Organizational Change. Amy Kates. Kates Kesler Organization Consulting. 2014.

IBM. *IBM:* Cloud Computing and Open Standards, A Perspective for the U.S. Federal Government. December 2013.

» DoD Innovation Day 2014. IBM Cloud Capabilities Briefing. Chip McClelland. 2014 IBM Corporation.

- » Global Business Services, Benchmarking Brief. IBM benchmarks demonstrate the effectiveness of Service Delivery Models for Finance and Operations functions. August 2011.
- » Global Technology Services, Thought leadership white paper. The next-generation data center – A software defined environment where service optimization provides the path. May 2014.

Inspector General, Department of Defense, Report No. D-2010-041. Acquisition Decision Memo for the DIMHRS. February 5, 2010.

Institute for Defense Analyses, IDA Paper P-4732. *Expeditionary Combat Support System: Root Cause Analysis.* October 2011.

Office of the Secretary of Defense. A New Approach for Delivering Information Technology Capabilities in the Department of Defense. Report to Congress, November 2010.

Permanent Subcommittee on Investigations, U.S. Senate Staff Report. Defense Acquisition Reform: Where Do We Go From Here? A Compendium of Views by Leading Experts. October 2, 2014.

Project Auditors, LLC, Project Management Institute. *The Biggest PeopleSoft Implementation Ever – Implications for Systems Engineering.* 2004.

Response to Section 931(a) of the FY 2013 National Defense Authorization Act (NDAA). The Department of Defense Strategy for Implementing the Joint Information Environment (JIE). RefID: 0-2F91712. September18, 2013.

FWC, The Business of Federal Technology. *Army personnel database picks up where Pentagon left off.* Sean Lyngaas. May 2, 2014.

Staff Report, Permanent Subcommittee on Investigations, U.S. Senate. The Air Force's Expeditionary Combat Support System (ECSS): A Cautionary Tale on the Need for Business Process Reengineering and Complying with Acquisition Best Practices. July 7, 2014.

Tallinn. Xerox MPS – Save Costs and Increase Your Office Productivity. September 2010.

TICONDEROGA-Class (CG 47) Cruiser FY14 Estimated Costs. Office of the Deputy Chief Management Officer. January 20, 2015.

Defense Business Board Members

Section G

DEFENSE BUSINESS BOARD MEMBERS

Robert Stein, Chair, President, The Regency Group

Nancy Killefer, Vice Chair, Senior Partner, McKinsey & Company, Inc.

Dr. Cynthia Trudell, Vice Chair, Executive Vice President, Human Resources & Chief HR Officer, PepsiCo, Inc.

Denis Bovin, Senior Advisor, Evercore Partners

Howard Cox, Advisory Partner, Greylock Partners

Roxanne Decyk, Former Executive Vice President, Royal Dutch Shell

Taylor Glover, President & Chief Executive Officer, Turner Enterprises, Inc.

Kenneth Klepper, Former President & Chief Operating Officer, Medco Health Solutions

David Langstaff, Former President & Chief Executive Officer, TASC, Inc.

Shelly Lazarus, Chairman Emeritus, Ogilvy & Mather

Emil Michael, Senior Vice President of Business, Uber Technologies, Inc.

Thomas Nides, Managing Director & Vice Chairman, Morgan Stanley

Philip Odeen, Corporate Board Director, Former Chairman AES Corporation & Convergys

Nicholas Pinchuk, Chairman & Chief Executive Officer, Snap-on Inc.

William Phillips, Principal in Charge, Federal Advisory Unit, KPMG

Mark Ronald, Former Chief Executive Officer, BAE Systems, Inc.

Kevin Walker, Chief Operating Officer, Iberdrola, USA

HON Daniel Werfel, Director, Public Sector Practice, The Boston Consulting Group

Joseph Wright, Chairman, MTN/Seamobile, Former Chief Executive Officer, Scientific Games, Intelsat

HON Dov Zakheim, Senior Advisor, Center for Strategic and International Studies

Jack Zoeller, Chairman & Chief Executive Officer, Bank of Virginia



Business Excellence in Defense of the Nation http://dbb.defense.gov/



Defense Business Board

1155 Defense Pentagon Washington, DC 20301-1155